

2020–2021 Education Service Center Testing Coordinator Training

Student Assessment Division Texas Education Agency TEA

Welcome and Introductions

Agenda

WELCOME AND INTRODUCTIONS

- 1. Student Assessment Updates
- 2. Assessments for Special Populations
 - Accessibility Policy
 - TELPAS and TELPAS Alternate
 - STAAR Alternate 2

LUNCH

- 3. Test Security
- 4. ETS: Updates and Test Administration Procedures Overview
- 5. Pearson: Updates and Test Administration Procedures Overview



Housekeeping

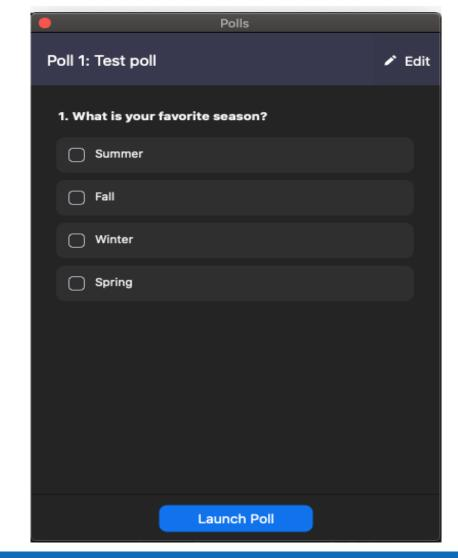
- Dialing in for audio is recommended for best sound and quality.
- If you have problems hearing the presentation, dial in via telephone.
 Dial-in information:
 - in the join Audio icon at the top-left of the screen
 - in your registration email (no-reply@zoom.us)
- All attendees' lines have been muted due to the high number of participants.
- For questions or comments, use the "Chat" function.



Join our interactive Questions and Answers



- We will be using the Zoom Poll feature to conduct quick check-ins throughout the day.
- Let's try it out together... ready...





TEM

1. Student Assessment Updates



STAAR Testing Requirements for Grades 3–8

All students in grades 3–8 are required to take STAAR.

- The only exception is for certain unschooled asylees or refugees who meet the requirements in TAC, <u>§101.1005</u>.
- Students in grades 3–8 are required by federal and state law to take their grade-level tests.
 - The only exception is for certain accelerated students who meet the requirements in TAC, §101.3011.



STAAR Testing Requirements for EOC Assessments

Students enrolled in specific high school courses are required by federal and state law to take corresponding STAAR end-of-course (EOC) assessments.

Algebra I—03100500





English I—03220100 or English I for Speakers of Other Languages—03200600



English II—03220200 or English II for Speakers of Other Languages—03200700

U.S. History-03340100



STAAR Testing Requirements for EOC Assessments (cont.)



Students should take the STAAR EOC assessment as they are completing the course, regardless of enrolled grade level.

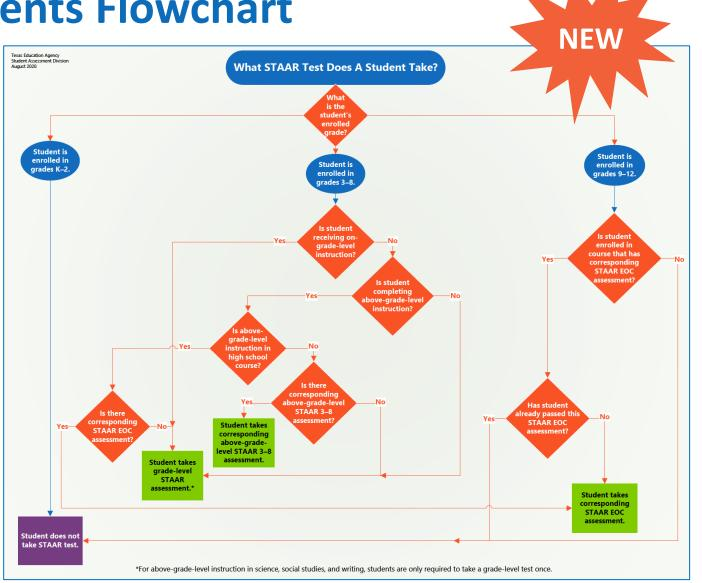


Students should not take the assessment if they have completed only half (one semester) of the course.



STAAR Testing Requirements Flowchart

- To assist districts with STAAR testing requirements, we have created a flowchart.
- The new flowchart is posted on the <u>STAAR Resources</u> webpage.
- It starts with "What is the student's enrolled grade?"





Approval of Federal Waiver for Accelerated Testers

- TEA successfully requested a federal waiver to avoid the need for double-testing in middle school.
- Districts should continue to follow existing policies and guidance concerning testing accelerated students.
 - Students in grades 3–8 take their enrolled grade-level assessment unless they are receiving instruction above-grade-level and taking an assessment that corresponds to that instruction.
 - Students take STAAR EOC assessments as they are completing a corresponding high school course.
 - No double-testing is required.



New Requirement for Accelerated Testers

- To avoid double-testing accelerated students, middle school students who complete STAAR EOC assessment requirements in a content area are required to take the ACT or the SAT at least once in high school to fulfill federal accountability requirements.
- Starting in fall 2020, the Performance Reporting Division will generate a list of students who have completed STAAR EOC assessment requirements in a content area before grade 9 and do not have an ACT or SAT score on record.

• The list will be released annually via TEAL Accountability.



Check for Understanding





STAAR Substitute Assessments

- If after taking a STAAR EOC assessment at least once and not meeting the passing requirement for graduation, a student may retake the EOC assessment or, if eligible, use a substitute assessment to satisfy the graduation requirement.
- Eligibility:
 - Taken and failed the STAAR EOC assessment.
 - Taken the substitute assessment and met required score.
- Students at any grade level may choose to use a substitute assessment for a STAAR EOC assessment when they are enrolled in the corresponding course.



STAAR Substitute Assessment Requirements

- The following state law outlines the requirements that pertain to STAAR substitute assessments → TEC, §39.025.
 - See the <u>STAAR</u>
 <u>Substitute</u>
 <u>Assessments</u>
 Flowchart.

- The following state rule clarifies the requirements that pertain to STAAR substitute assessments → TAC, §101.4002.
- Also see TAC, <u>§101.4005</u>, for verification of results.

Who Qualified for the 2020 STAAR EOC Assessment Waiver?

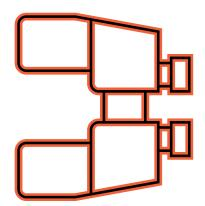
To qualify for the STAAR EOC assessment waiver, a student must have



- Been enrolled in the course during spring or summer 2020,
- Completed the full course by the end of spring or summer 2020, AND
- Earned full course credit by the end of spring or summer 2020.
- "The course" must be the one with the associated PEIMS code (e.g., 03100500 for Algebra I).
- The student is no longer responsible for meeting the testing or graduation requirement for the corresponding STAAR EOC assessment.



How Do We Know Who Has the 2020 STAAR EOC Waiver?



- Look at the student's transcript or academic achievement record (AAR). The 2020 Waived code should be on the student's transcript or AAR.
- Look at the course completion data on the student's transcript or AAR to see if the student met all the requirements for the waiver.





Student Success Initiative (SSI) Requirements Waived

Waived (not required)

- Promotion or retention requirements
- Three testing opportunities

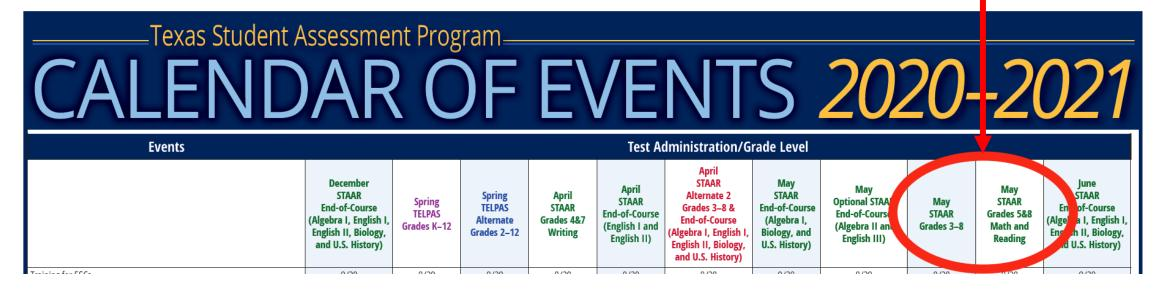
Not waived (still required)

- Early notice
- Accelerated instruction
- End-of-year "at-risk" notice
- 10-day reporting for state

There will be only one administration of STAAR grades 5 and 8 mathematics and reading.

Only One Administration for SSI

- Moved to May with the rest of STAAR grades 3–8 administrations
- Separate column on the Calendar of Events (to keep reporting turnaround time)
- Scorables to be returned ahead of the rest of STAAR grades 3–8 materials
- Reporting will keep the "April" indicator



NEV

Updates to the District and Campus Coordinator Resources

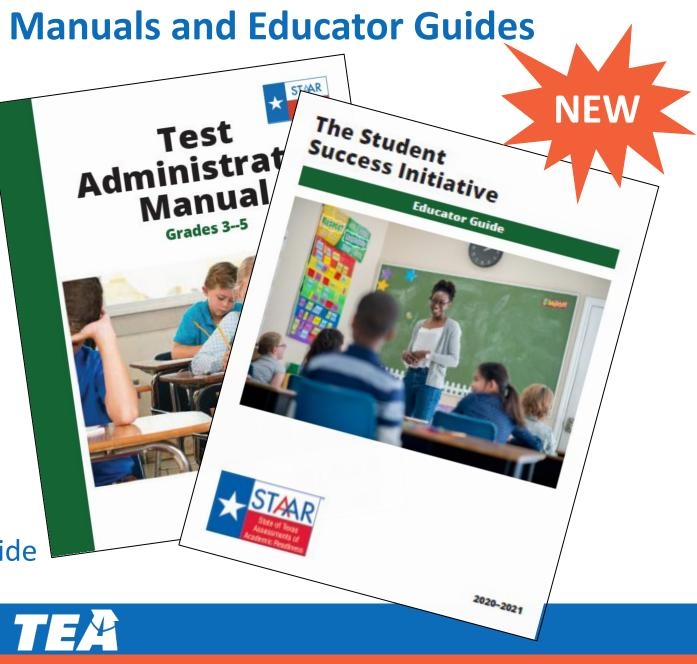
- The <u>Coordinator Resources</u> have been updated based on feedback received since last update.
- Will now include a separate section for OOD/OOS.
- Print-on-Demand option from ETS no longer available.



NEV

Updated Test Administrator Manuals and Educator Guides

- Test administrator manuals and educator guides will have new covers.
 - New pictures
 - New colors
- Educator guides will have new names including:
 - The SSI Educator Guide
 - The STAAR OA Educator Guide
 - The LPAC Decisions Educator Guide



New Optional Test Administration Training Modules

Focused, narrow review of topics specific to DTC, CTC, TA, Oral/Signed Admin, Technology, and Accommodations

Ð

Videos are 10-15 min. in length with embedded scenarios, reminders, resource references, and a corresponding quiz

Can supplement, **NOT REPLACE**, 2020-2021 training

Participation is OPTIONAL, and a certificate of completion will be available to print

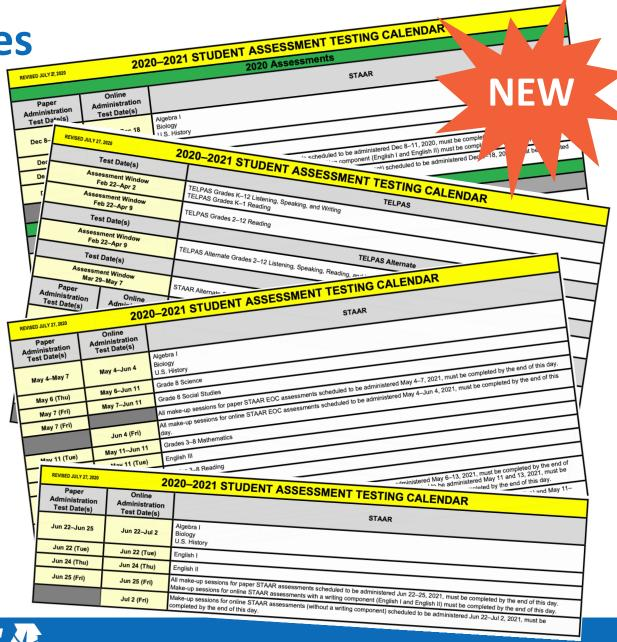
Goal of Reducing Consistent Irregularities and Errors

Data Correlation Between Training, Retention, and Improvement



Assessment Calendar Updates

- Due to the impact of the current public health crisis, the <u>testing calendar</u> now has extended online testing windows for STAAR and TELPAS Reading, and extended testing windows for STAAR Alternate 2.
- Specific testing window dates and details for each administration can be found on the Calendar section of the *Coordinator Resources* (DCCR).
- The extended testing windows do not include paper test administrations of STAAR assessments, TELPAS grades K–12 listening, speaking, or writing assessments, or TELPAS grades K–1 reading assessments.





Optional Online Testing Window Extension

The STAAR online testing window is optional for districts who want to or need to test beyond the main testing week scheduled for both paper and online.

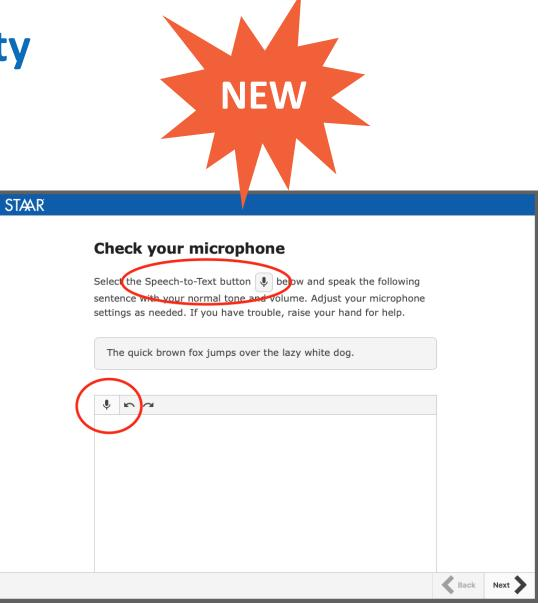


- By registering to test online, a district is choosing more flexibility associated with the optional online testing window extension.
 - This additional flexibility includes
 - four additional weeks of online testing in the spring (five total) and
 - the option to schedule tests on Mondays during the four additional weeks.



New Speech-to-Text Functionality

- For students that meet eligibility, a new PNP option allows activation the speech-to-text (STT) tool
- This tool is only available for tests with a composition open entry response box (grades 4 & 7 writing, and English I, English II, and English III)
- Also available for Spanish grade 4 writing





Updated 2020–2021 Registration File

	Texas Student Assessment Program 2020–2021	
	Data File Format	
fo	or Student Registratio	on

- Registration file can be found in the <u>Technology</u> <u>section</u> of Texasassessment.gov
- LEP Indicator Code now accepts value 5.
 - This value is to be used if a student has previously been identified as LEP/EL and has completed four years of monitoring (or more)
- For online testing, the Test Version Code Writing field (Column BI) has been updated to include Speech-to-Text (S)



Changes in STAAR Paper Materials Overage Shipment

Ensure That the Same Test Form Is Used


When orally administering all test questions and answer choices throughout a paper assessment where there is more than one test form available, the test administrator must have a test booklet with the same form number as the students. Campus coordinators are responsible for distributing test booklets with the same form number.



- Beginning in spring 2021, district overage will no longer be distributed as bundles of Form 01 but will be bundles of mixed form numbers.
- Current oral administration policy only requires the same form number (any form number) for student and test administrator.



Using Spring 2020 STAAR Paper Test Materials

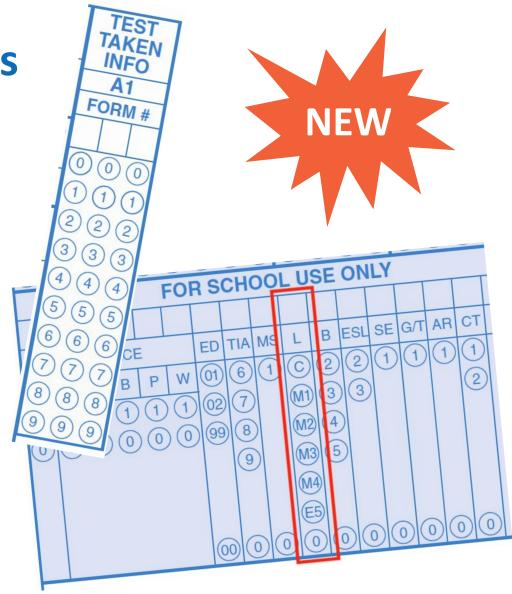


- As a measure to reduce waste and ensure fiscal responsibility, districts may receive some unused STAAR paper materials from spring 2020 testing season.
- To reduce confusion, campus shipments will be kept as consistent as possible.
- Answer documents for the general STAAR paper administration do not have a year identified, so only one version will be shipped.



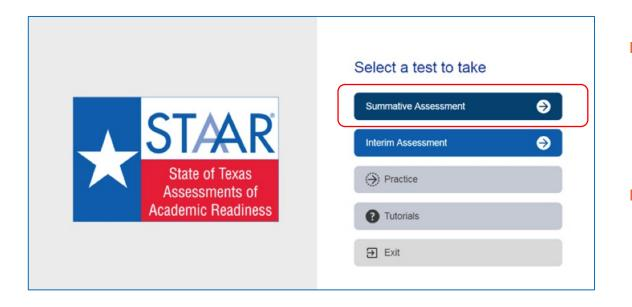
STAAR Answer Documents Changes

- Three-digit form number field included for all general STAAR paper test booklets.
 - **NOTE:** Does not apply to Braille or STAAR Paper with Embedded Supports since these assessments have their own separate answer document.
- LEP field expanded to include one additional indicator "E5" for students who have completed four years of monitoring (or more).





Multiple Field Test Forms Online



For spring 2021 online testing will include multiple test forms

 No impact on current test administration process for districts



NEW

New "On-Demand" Data File



- A new on-demand feature will be available in the STAAR Management System to generate data files (.CSV) for districts beginning on the date noted on the Calendar of Events (starting with April 2021 administrations).
- Districts should allow at least eight hours from the time the students complete testing to request a data file.
- The on-demand data file will be in the same format as the 2020–2021 district data file with limited fields populated (i.e., student demographics, scale scores, and performance level).
- Distribution to campuses is at district discretion.

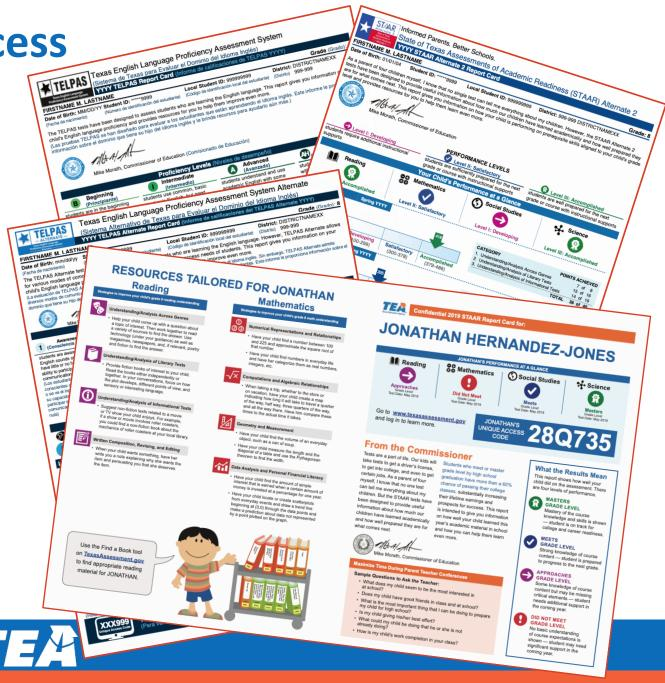


Report Cards "Opt-In" Process

- New: Beginning in spring 2021, districts will have to opt in to receive printed copies of Report Cards for
 - STAAR,
 - STAAR Alternate 2,
 - TELPAS, and
 - TELPAS Alternate.



 No Change: Unless a district opts out, it will continue to receive printed Confidential Student Labels.



New Student Assessment Help Desk

- Will allow us to improve our response to district inquiries
- Includes a searchable list of FAQs
- Will eventually replace the need for multiple email addresses
- Can be found at: <u>Helpdesk.tea.texas.gov</u>

Welcome to the	Find an Ansversk		
Click on an icon below to look up info 512-463-9734 and we will do our best	mation or submit your question to TEA st to route your request to the right place.		ea to submit your request, please call
TEAL Access TEAL Access Need access to your TEAL account?	Educator Certification and CPE	Educator Testing and Preparation Programs Have questions about educator testing or preparation programs?	Fingerprinting and Do Not Hire Registry
Grants	Certificate of High School Equivalency (TxCHSE)	Texas Virtual School Network	Instructional Materials
Student Assessment		-	
I you experience any issues creating a	ticket, please contact our support mailbo	x to report the problem.	



Check for Understanding





QUESTIONS





TEM

2. Assessments for Special Populations My rune is Mathonias

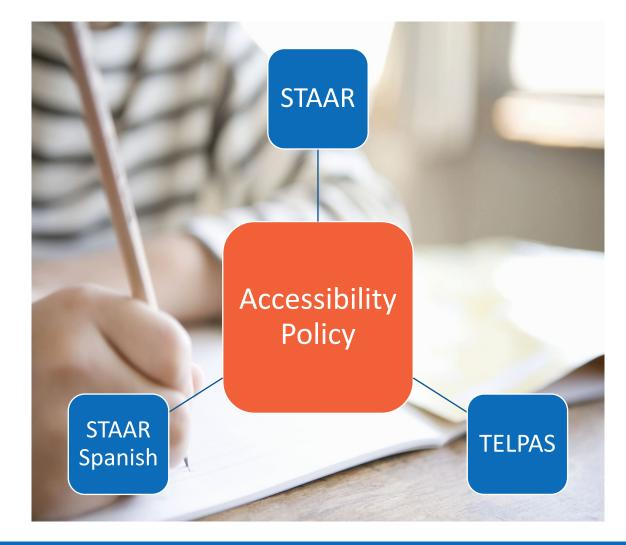
TEA

Accessibility Policy

What is "accessibility"?

Accessibility ensures that each student can interact appropriately with the content, presentation, and response mode of the test.

Assessments should allow ALL test takers to demonstrate their knowledge of the content being tested without the format of the assessment, non-tested language, or the type of response needed to answer the questions being barriers.





What is "accessibility"?

During state assessments for the State of Texas Assessments of Academic Readiness (STAAR®), STAAR Spanish, and the Texas English Language Proficiency Assessment System (TELPAS), certain accessibility features may be provided to students based on their needs. In general, these procedures and materials are available to any student who regularly benefits from the use of them during instruction.

Various designated supports are also offered across these three programs. The policy documents for designated supports are located on the DCCR and Accommodation Resources Website.

Designated Support	Program			
	STAAR	STAAR Spanish	TELPAS	
Basic Transcribing	х	x	x	
Braille /Refreshable Braille	x			
Calculation Aids	х	x		
Content and Language Supports	X	Х		
Extra Time (Same Day)	x	x		
Individualized Structured Reminders	х	Х	х	
Large Print	x	х	x	
Manipulating Test Materials	x	Х	х	
Mathematics Manipulatives	x	x		
Oral/Signed Administration	X	Х		
Spelling Assistance	x	x		
Supplemental Aids	х	Х		
Complex Transcribing	x	X	X*	
Extra Day	Х	Х	х	
Mathematics Scribe	x	x		
Other	х	х	х	

*Complex transcribing for TELPAS writing does NOT require TEA approval





Content and Language Supports:

 Beginning in spring 2021 pre-reads in STAAR Reading Language Arts tests will only be provided prior to reading selections and editing passages

Embedded Speech-to-Text Tool

- Available starting with the December 2020 EOC administration ONLY for students who meet the eligibility criteria for Basic Transcribing or Spelling Assistance
- Students should practice using the tool before testing to become familiar with functionality



Accessibility Documents Refresh in Coordinator Resources

- Additional clarifications and edits were applied in August 2020.
 - For example: Language added to "Special Instructions/Considerations" bullet addressing English learners receiving Extra Time

Reuse of 2020 Materials

Some materials that will be used for the spring 2021 administration will contain references to 2020. The content of the materials will be identical regardless of the date that is referenced. Test coordinators and administrators should be made aware in order to avoid confusion.



NFΛ

Parent Resource

Designated Supports Available for STAAR, STAAR Spanish, and TELPAS

- Provides an overview of the designated supports that can be approved by the appropriate team at a student's school
- Should not be used independently to make assessment decisions for students
- Available on the Accommodations Resources page of the TEA website

NEW
A

SUMMARY OF DESIGNATED SUPPORTS AVAILABLE FOR STAAR, STAAR Spanish, AND TELPAS

This chart provides a summary of all available designated supports based on student committee.

If the student has one or more of the following committees, he/she may qualify for:	RTI, Student Assistance Team, or other related support	Language Proficiency Assessment Committee (LPAC)	Section 504 Committee	Admission, Review, and Dismissal (ARD) Committee
Basic Transcribing	X		X	X
Braille	X		X	X
Calculation Aids			X	X
Content and Language Supports		X	X	X
Extra Time	X	X	X	X
Individualized Structured Reminders	X		X	X
Large Print	X		X	X
Manipulating Test Materials	X		X	X
Mathematics Manipulatives	X		X	X
Oral/Signed Administration	X	X	X	X
Spelling Assistance			X	X
Supplemental Aids	X		X	X



Oral/Signed Administration of 3-8 STAAR Reading Tests

- To satisfy the legislative requirements of HB3906, the Spring 2021 grades 3-8 reading assessments will include some forms with embedded field test writing items that assess revising and editing skills.
- If a student who qualifies for oral/signed administration receives a test form that includes writing field test items, the test administrator is still responsible for providing the accommodation as documented. Therefore, districts should ensure that test administrators are trained in the oral/signed administration of **both** reading and writing assessments.

Specific information available in the STAAR Oral and Signed Administrations Educator Guide



2020-2021 Accessibility Reminders

Braille/Refreshable Braille:

- A submission of an Accommodation Request Form (ARF) is NOT needed for braille students who need the STAAR with Embedded Supports paper test.
- For students taking STAAR braille, including students using a refreshable braille display, who are also eligible to receive content and language supports, districts should contact the Texas Assessment Support Center to order STAAR with Embedded Supports materials.
- There will be a preview window during testing week for districts administering the following:
 - Braille assessment with the STAAR large-print test booklet
 - Braille assessment in conjunction with the STAAR with Embedded Supports paper test



2020-2021 Accessibility Reminders



Authority for Decision and Required Documentation:

An LPAC by itself can make designated supports recommendations WITHOUT other local committee's input <u>only for</u>:

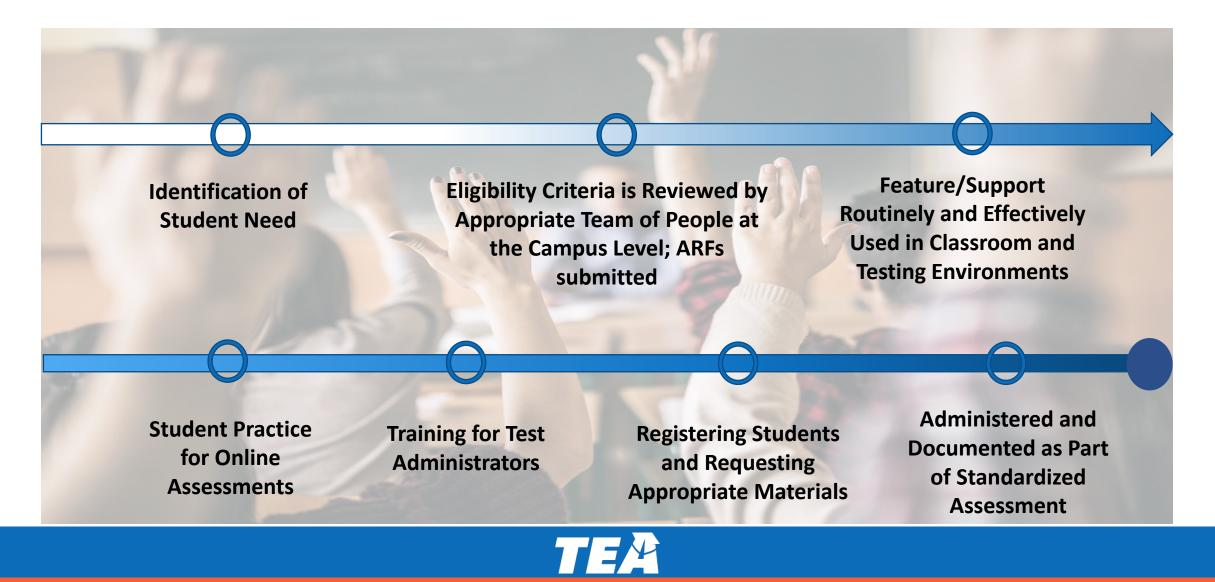




Extra Time



What Do Accessibility Features & Designated Supports Look Like During the School Year?



Who Do Accessibility Considerations Help?

Accessibility considerations may benefit any student who:

routinely and effectively uses the support during classroom instruction and testing is served by a 504 committee is served by an ARD committee is served by an LPAC committee is served by an LPAC committee is served by an LPAC com	ity oport ed or
--	-----------------------



Student Eligibility Criteria At-A-Glance

	Routinely and effectively uses the support in classroom and instruction and testing	Requires additional eligibility criteria (see policy document)	
Basic Transcribing	X		
Braille/Refreshable Braille	X		
Calculation Aids	X	X	
Content and Language Supports	X	X	
Extra Time	X	X	
Individualized Structured Reminders	X		
Large Print	X	X	
Manipulating Test Materials	X		
Mathematics Manipulatives	X		
Oral/Signed Administration	X	X	
Spelling Assistance	X	X	
Supplemental Aids	X		



Authority for Decisions At-A-Glance

	RTI, Student Assistance Team, or other related support	Language Proficiency Assessment Committee (LPAC)*	Section 504	Admission, Review, and Dismissal (ARD) Committee
Basic Transcribing	X		x	x
Braille /Refreshable Braille	X		X	X
Calculation Aids			x	x
Content and Language Supports		x	x	X
Extra Time	x	x	x	x
Individualized Structured Reminders	x		x	X
Large Print	x		x	x
Manipulating Test Materials	X		x	X
Mathematics Manipulatives	x		x	x
Oral/Signed Administration	x		x	x
Spelling Assistance		x	x	x
Supplemental Aids	x		х	x



Annual Review and Dismissal (ARD) Committee



The responsibilities of the ARD committee do not change simply because the state assessment accommodation policy has changed. The purpose of an IEP is to document current and correct information. Any part of that document that is no longer true and valid should be updated.

The ARD committee does not have to meet again regarding state assessment accommodations if decisions made at the annual meeting still apply to the current school year.

The ARD committee would need to meet again regarding state assessment accommodations if decisions made at the annual meeting do not apply to the current school year.



Section 504 Committee

Section 504 committee should ensure that a student's accommodation plan is current for the school year.



If the documented designated supports in place for the student are still valid, there is no reason to meet again.

If the documented designated supports in place for the student are not valid, this should be corrected.



Response to Intervention (RTI) and Similar Student Support Teams



Depending on local policies for these committees (i.e., what time of year they meet):

- If the documented designated supports in place for the student are still valid, there is no reason to meet again.
- If the documented designated supports in place for the student are not valid, this should be corrected.



Language Proficiency Assessment Committee (LPAC)

Designated supports decisions should be made as close as possible to the assessment to account for students' progress in acquiring the English language.



Making a determination for a student the previous year may not take into account this progress and must be revisited.

LPAC alone has authority for decision restricted to Oral Administration, Content and Language Supports, and Extra Time.



Check for Understanding





What are the Categories of Accessibility?





Designated Supports Requiring TEA Approval



Accessibility Features Overview

- Documents can be found in the *District and Campus Coordinator Resources* and the Accommodations Resources webpage.
- Are available to any student who regularly benefits from the use of these procedures or materials during instruction.
- No need to document use of accessibility features in student paperwork, the answer document, or in the Texas Assessment Management System.



Accessibility Features Overview

- A student using certain accessibility features may need to complete the test in a separate setting in order to eliminate distractions to other students and to ensure that the security and confidentiality of the test is maintained.
- A student cannot be required to use them during testing.

Coordinators are responsible for ensuring that test administrators understand the proper implementation of these procedures and use of these materials.



Amplification Devices

• e.g., speakers, frequency-modulated [FM] systems

Bilingual Dictionary

 on mathematics, science, and social studies assessments (word-to-word translations; no definitions or examples; no applications on tablets or other devices)

Color Overlay or Color Setting for Online Test

General Reminders to Stay on Task



Highlighter (including online tool), Colored Pencils

• any other tool that can be used to focus attention on text

Individual Administration

Magnifying Devices and Zoom Tool for Online Assessment



Minimize Distractions

• e.g., stress ball, headphones, instrumental music

Photocopying or Enlarging Non-Secure Test Materials

 e.g., test administration directions, blank answer documents, state-supplied graph paper, state-supplied reference materials

Place Marker (Blank) or Online Guideline Tool

Projection Devices

 e.g., closed-circuit televisions [CCTVs] or liquid crystal display [LCD] projectors for online tests



Read Aloud Writing Prompt to Student

Read Test Aloud to Self

• e.g., PVC pipe, recording device

Reading Assistance for Grade 3 Math

- word, phrase, or sentence in a test question or answer choice only when asked to do so by the individual student
- NOTE: If a student needs the entire test read aloud, the eligibility criteria for an oral administration must be met.

Scratch Paper/Notes Tool/Sticky Notes

 various types of scratch paper, dry erase boards, or any other medium that can be erased or destroyed



Signing Test Directions for a Student Who is Deaf or Hard of Hearing



 number of students in small group is determined at local level based on the needs of each student and should mirror, as much as possible, the same group size in classroom testing situations

Translating Test Directions Into the Native Language of an English Learner



Typing Assistance for Grade 4 Writing Prompt Into the Online Test

- for any grade 4 student who is taking STAAR writing online and cannot type proficiently
- must be completed in accordance with guidelines for transcribing found on the Transcribing page of the Complete Paper Administrations section in these District and Campus Coordinator Resources
- NOTE: Students taking the grade 7 writing test, English I, English II, or English III must meet the eligibility requirements for Basic Transcribing if this type of support is needed.



Designated Supports

Designated Supports Overview

- These include twelve supports that may be made available to students who meet eligibility criteria.
- Eligibility decisions are made locally by the appropriate team of people at the campus level based on the eligibility criteria and are documented in the appropriate paperwork.

Policy documents located on the DCCR and Accommodation Resources Website



Designated Supports

Designated Supports Overview

Each policy document is organized the same way:

- Description of Accommodation
- Assessments
- Student Eligibility Criteria
- Authority for Decision and Required Documentation
- Examples/Types
- Special Instructions/Considerations





Basic Transcribing allows a test administrator to transfer student responses onto an answer document or into the online testing platform when a student is unable to accomplish this task independently. A student may receive this support if served by an ARD committee, Section 504 committee, RTI committee, or student assistance team.

If the student is not receiving special education or Section 504 services, the decision should be based on consistent academic struggles in the specific area even after intensive instruction and remediation.

If the student uses speech-to-text technology to indicate responses for multiple-choice questions, griddable questions, or the writing prompt, please refer to our Technology Use Guidelines document.

Eligibility includes routinely and effectively uses the support in classroom instruction and testing.

The student may dictate or sign information to be recorded in the margins of the test booklet or in the notes tool for online tests. (Does NOT apply to math calculations or responses to the written composition.)



Basic Transcribing (continued):

The student must be given the full time allotted to complete the entire test. It is allowable for the student to review the transcription and make any edits within the time constraints of the assessment. This means that the student can change his or her response ONLY within the time limit of the test (i.e., 4 hours, 5 hours, or extra time). If the student uses speech-to-text technology to indicate responses for multiple-choice questions, griddable questions, or the writing prompt, please refer to our *Technology Use Guidelines* document.

The student may dictate or sign information to be recorded in the margins of the test booklet or in the notes tool for online tests. (Does NOT apply to math calculations or responses to the written composition.)





Braille/Refreshable Braille provides brailled test materials or screen reader support for refreshable braille displays to a student with a Visual Impairment (VI) who is unable to access printed test materials.

A student may receive this support if it is routinely and effectively used in classroom instruction and testing, **and** if the support is determined appropriate by the student's ARD committee, Section 504 committee, RTI committee, or student assistance team.

Online screen reader support for refreshable braille displays will be available in reading/language arts and social studies assessments.

For braille administrations, there is no need submit an Accommodation Request Form to request "Extra Day". (Included in "General Instructions for Administering Braille State Assessments".) The state will provide both contracted and uncontracted braille test materials in UEB ONLY.

Accommodations specific to braille test takers will be provided in the STAAR with Embedded Supports Paper Administration Guide accommodation tables and identified for the test administrator as "Braille Instructions ONLY."



Braille/Refreshable Braille (continued):

If the qualifying student is an EL with a disability, the decision is made by the ARD committee **in conjunction** with the student's LPAC. The contents of a braille assessment and the STAAR large-print test booklet may be previewed by the test administrator during the district-determined preview window. The preview may take place on any school day prior to the subject-area test, during the testing week.

Districts should contact the Texas Assessment Support Center to order STAAR with Embedded Supports materials. Districts do NOT need to submit a request for TEA to approve for the STAAR with Embedded Supports. Specific information about administering braille tests is available in the General Instructions for Administering Braille State Assessments document, located on the TEA's Accommodation Resources webpage.





Calculation Aids provide an alternate method of computation for a student who is unable to effectively use paper-and-pencil methods. A student may receive this support if the student is served by an ARD or Section 504 committee.

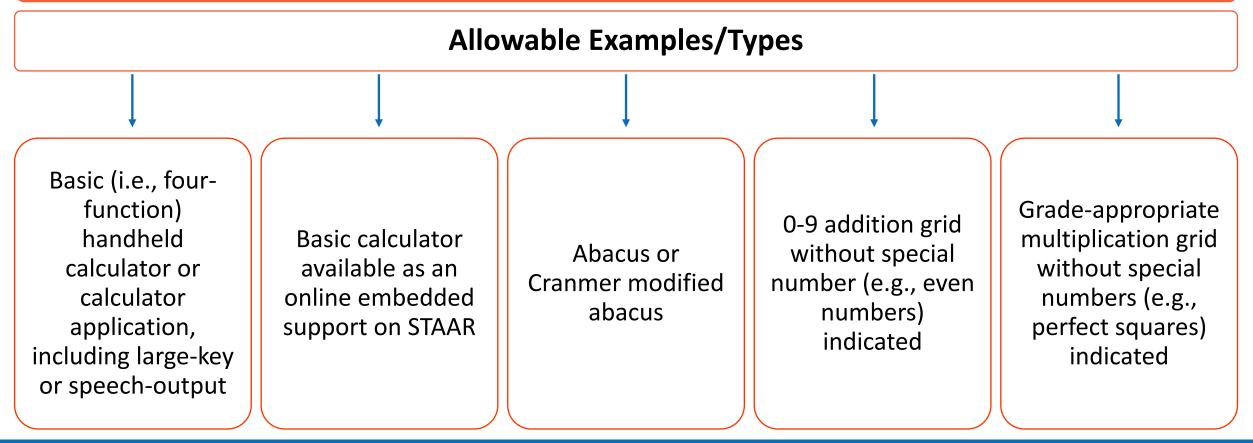
If a student is an EL with a disability, the decision is made by the ARD committee **in conjunction** with the student's LPAC.

For questions about the functions allowed on a basic calculator, refer to the calculator tool in the online 2018 STAAR released tests and technology guidelines training PPT. Grade-specific eligibility must be met for a student who receives Section 504 or special education services and routinely and effectively uses the support in classroom instruction and testing.

For math and science STAAR and STAAR Spanish, the basic calculator (i.e., four-function) will be offered as an embedded PNP support on the STAAR online assessment for students who meet the eligibility in grades 3-7.



Calculation Aids (continued):



Content and Language Supports allow for various types of assistance (e.g., scaffolded directions, assistance with tracking, graphic organizers, simplified language, graphic representations of vocabulary and concepts) to support a student's understanding of selections, test questions, and answer choices. A student may receive this support if served by an ARD committee, Section 504 committee, or LPAC committee (for an English test).

Supports are provided in the form of pop-ups, rollovers, prereading text, and supplementary materials, and are available on STAAR and STAAR Spanish online tests **only.**

(not available for Algebra II or English III)

NOTE: Students for whom the LPAC recommends content and language supports for any English reading or English EOC assessment may not be reclassified at the end of the school year. ELs taking STAAR Spanish may be eligible for content and language supports if the Section 504 or ARD committee determines the student is eligible.

If a student is an EL with a disability,

the decision is made by the ARD committee **in conjunction** with the student's LPAC.



Content and Language Supports (continued):

Writing, including Eng. I and II, will ONLY have prereads prior to the editing passages.

Reading selections, including Eng. I and II, will have prereads prior to the selection.

NOTE: Although STAAR Spanish uses the same guidelines for Content and Language Supports as the English version of STAAR, some of the accommodations in the pop-ups and rollovers may not be identical due to linguistic differences.

STAAR and STAAR Spanish with embedded supports paper version available through the Special Paper Administration Process.





Extra Time allows a student to have extra time until the end of the regularly scheduled school day to complete a state assessment. The student's RTI team, student assistance team, LPAC, Section 504 committee, or ARD committee can determine the appropriateness of this support.

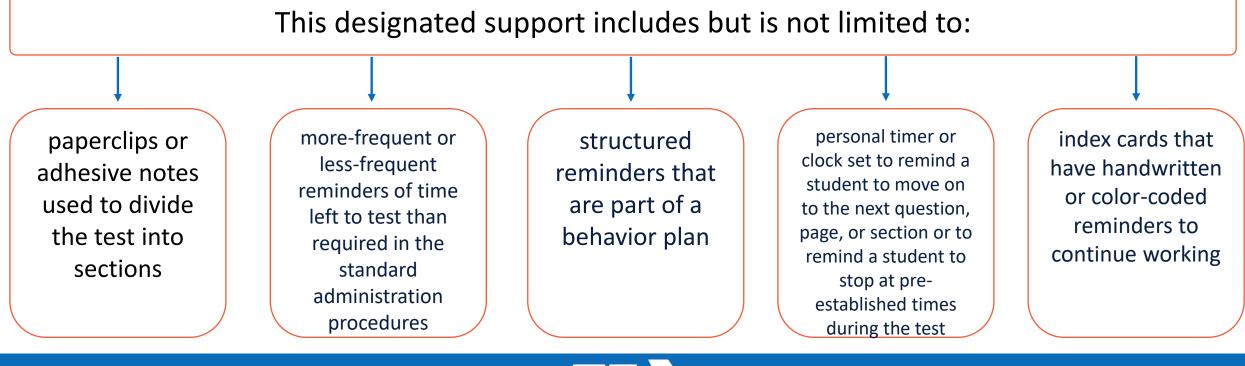
The student must **1)** routinely and effectively use this support during classroom instruction and classroom testing, 2) be unable to effectively use any accessibility features or other designated supports to address this need, 3) and meet at least one of the following (which makes it necessary for the student to have more time than is allowed in the standard test administration procedures):

- •The student is a current EL and takes a STAAR test in English.
- •The student has an impairment in vision.
- •The student is identified with dyslexia or a related disorder per TEC §38.003.
- •The student has documented evidence of reading difficulties.

The student requires frequent or lengthy breaks because that student has a disabling behavioral or emotional condition that affects attention or focus and/or requires a significant amount of time for treatment or recovery
The student is identified with an autism spectrum disorder and requires the entire school day to complete testing in order to maintain as much of that student's typical structure and routine as possible.



Individual Structured Reminders allow a test administrator to provide a student individualized structured reminders to stay on task during state testing beyond what is required or allowed for any student during the standard administration procedures. A student may use this designated support if that student routinely and effectively uses it during classroom instruction and classroom testing.



Individual Structured Reminders (continued):

A student who uses this designated support may complete the test in a separate setting to eliminate distractions to other students and to ensure the confidentiality of the test.

For grades 2–12 TELPAS, these supports only apply to the online and paper reading test and the online listening and speaking test. They do not apply to any holistically-rated domain, since those are assessed during authentic classroom activities and the same accommodations routinely used during classroom instruction are acceptable. Some students might need assistance with certain reminders (e.g., inserting paperclips, setting the timer). This is allowable; however, it is preferable that the student, rather than the test administrator, direct or control the use of the reminder when possible.

Any type of administration in which the test administrator has to view a secure state assessment requires that the test administrator sign a security oath. Responding to test questions, making notes about test questions, and discussing the content of the test at any time are **prohibited**.





Large Print provides a student with enlarged test materials when he or she is unable to effectively access test materials in standard print size.

Students who are eligible for this support
1) routinely and effectively use large-print materials, including textbooks, worksheets, etc., during classroom instruction and classroom testing,
2) and meet at least one of the following:

- The student has an impairment in vision (e.g., uncorrected vision, nystagmus, qualifies for special education services with a Visual Impairment [VI]).
- The student is not able to accurately track letter to letter, word to word, or line to line.
- The student has a physical disability which necessitates the use of large-print materials.



Large Print (continued):

The ordering process of large-print materials will be closely monitored to ensure districts are ordering only for those students who meet the eligibility criteria. In most cases, large-print test materials should be ordered only for a student with an impairment in vision.

Specific information about large-print test materials, including the policy for students needing a test booklet in a larger print size than produced by the state, is available in the General Instructions for Administering Large-Print State Assessments document, located on TEA's Accommodation Resources webpage. Student responses on large-print tests must be transcribed onto an answer document according to the procedures outlined in the Basic Transcribing and/or Complex Transcribing policies. If this is not done, the student's test cannot be scored.

A special request may be made to TEA for approval to administer a paper test booklet. The request for a largeprint paper test booklet should include the rationale for any designated supports requiring TEA approval. The paper administration request document can be found in these *District and Campus Coordinator Resources*.





Manipulating Test Materials allows the test administrator to physically manipulate test materials, online tools, and equipment for a student who is unable to do so independently. A student may receive this support if served by an ARD committee, Section 504 committee, RTI committee, or student assistance team.

If the student is not receiving special education or Section 504 services, the decision should be based on consistent academic struggles in the specific area even after intensive instruction and remediation.

Eligibility includes routinely and effectively uses the support in classroom instruction and testing.

If a student is an EL with a disability, the decision is made by the ARD committee in conjunction with the student's LPAC.

The student must give specific directions about how the test administrator should manipulate test materials, online tools, and equipment. The test administrator may not provide feedback regarding the correctness of the student's directions.





Manipulating Test Materials (continued):

This designated support includes but is not limited to

- turning test booklet pages per student directions
- positioning the ruler per student directions
- operating technology per student directions, such as using the mouse to navigate the pages and operate the tools in an online administration
- highlighting per student directions
- positioning mathematic manipulatives per student directions





Mathematics Manipulatives supports are concrete objects or pictures of concrete objects for a student to move and touch in order to visualize abstract concepts.

For a student who meets the eligibility criteria, this designated support may be used on STAAR grades 3– 8 mathematics, Algebra I, and Algebra II STAAR Spanish grades 3–5 mathematics. Using mathematics manipulatives as an accommodation during classroom instruction and classroom testing should not replace the teaching of subject-specific skills as outlined in the TEKS. The student **must** be able to understand the information that the mathematics manipulatives provide and simply need assistance recalling or visualizing the concepts.





Mathematics Manipulatives (continued):

This designated support may include **only**

- Real or play money (both heads and tails)
- Clocks with or without numbers shown on clock face; the clock should **NOT** have gears
- Various types of counters (e.g., two-sided chips, blocks, numerals with printed or raised dots)
- Algebra tiles; the tiles should NOT contain words, labels, pictures, acronyms, mnemonics, numbers, symbols, or variables
- Fraction pieces (e.g., fraction bars, fraction circles); the fraction pieces should NOT contain labels (e.g., labels that show individual fractions, equivalencies, or cumulative sequence)
- Geometric figures that are grade- or course-appropriate; the figures may be provided in either threedimensional form or two-dimensional form, but NOT in both forms; the figures should NOT contain words, labels, colors used as labels, pictures, acronyms, mnemonics, numbers, symbols, or variables. Providing a pictorial model of a geometric figure in another form (e.g., three-dimensional solid) is NOT allowed.





Oral/Signed Administration support allows test material to be read aloud or signed to a student. All references to reading support during an oral administration also apply to signing during a signed administration. An online oral/signed administration is administered via text-to-speech (TTS) or American Sign Language (ASL) videos.

Oral administration can include different levels of reading support for each eligible student. The test administrator may read parts of the test questions and answer choices at student request or read all test questions and answer choices throughout the test.

Several types of oral administration are available. All guidelines for providing an oral administration apply to paper tests, braille tests, and online tests. Test administrators must be trained in the procedures specific to an oral administration. Guidelines can be found in the STAAR Oral and Signed Administrations Educator Guide document located on the Accommodation Resources webpage.

TTS is offered as an online option for oral administration. The TTS tool allows a student to independently select and change his or her level of reading support during the test administration.



Oral/Signed Administration (continued):

For a student who is an EL, the decision is made by the LPAC based on the eligibility criteria and is documented in the student's file.

ELs taking STAAR Spanish may be eligible for an oral administration IF they are identified with dyslexia or related disorder OR have documented evidence of reading difficulties. For a student that is an EL with a disability, the decision is made by the ARD committee **in conjunction** with the student's LPAC.

NOTE: Students for whom the LPAC recommends oral administration for any English reading or English EOC assessment may not be reclassified at the end of the school year.

For a student that is not receiving special education or Section 504 services, the decision should be based on consistent academic struggles in the specific area even after intensive instruction and remediation.



Oral/Signed Administration (continued):

Students identified with dyslexia or a related disorder per TEC §38.003 may be eligible for this support if it is routinely and effectively used during classroom instruction and classroom testing.

Students with documented evidence of reading difficulties may be eligible for this support if it is routinely and effectively used during classroom instruction and classroom testing. Evidence of reading difficulties can be caused by various reasons including, but not limited to:

- learning disability in reading
- ADD/ADHD
- behavioral or emotional problem
- processing or memory issue



TEA approval is NOT required.

Designated Supports (Locally Approved)

Oral/Signed Administration (continued):

Oral/Signed Administration Policy Highlights

- ASL videos—online PNP option for STAAR
- STAAR Spanish online—TTS is offered as a tool for oral reading support
- Revising passages, test questions, and answer choices can be read aloud on STAAR and STAAR
 Spanish PAPER writing assessments. A titled cover page and footers above the page numbers of the test booklet will identify revising section.
- STAAR online with a screen reader support for refreshable braille displays is available for students taking a braille test.
- 2020-2021 STAAR Oral and Signed Administrations Educator Guide available in DCCR and the Accommodation Resources webpage
 - Guidelines for oral/signed administration of writing section added with examples



Oral/Signed Administration (continued):

Oral/Signed Administration Policy Highlights

- Oral administration can include different levels of reading support for a student.
 - Read all parts of the test question and answer choices at student request.
 - Read all test questions and answer choices throughout.
 - Text-to-speech (TTS) tool is an online option for oral administration and allows a student to independently select and change his or her level of reading support.
 - NOTE: A student can request a change in the level of reading support during testing IF this option is documented.
- It is recommended that students use the STAAR online tutorial and practice released tests prior to test administrations.



Oral/Signed Administration (continued):

Oral/Signed Administration For Students who are Deaf or Hard of Hearing

For students who are deaf or hard-of-hearing who are eligible for Content and Language Supports, AND Oral/Signed Administration:

- Signing of allowable test content is allowed.
- ASL videos are available as an embedded PNP support; however, these are not available for Content and Language Supports.
 A test administrator will need to sign this information for the student.
- If a student does not use ASL or needs signing support, test administrator may sign.
- Required training: Oral/Signed Administration Guidelines and the specific guidelines for signing test content are included in the General Instructions for Administering State Assessments to Students Who are Deaf or Hard of Hearing.
- Proctor codes are available to district testing coordinators and assistants in the STAAR Assessment Management System to download and distribute to test administrators providing a signed administration of an online STAAR test.



TEA approval is NOT required.

Designated Supports (Locally Approved)

Oral/Signed Administration (continued):

American Sign Language (ASL) Videos

Available on STAAR online as a PNP for students eligible for Oral/Signed Administration

Questions and answer choices signed in ASL for all subjects (not available for Content and Language Supports)

Closed-Captioning

Mini practice test with samples is available to practice using functionality

Margaret opened a new	case of lightbulbs.	
The case contained	3 boxes of lightbulbs with 8 lightbulbs in each box.	
	of these lightbulbs in the trash because they were damage	ged.
 Then she took 7 of 	the lightbulbs out of the case.	
Which expression can be	used to show that there are 15 lightbulbs still in \mathbb{G}	se?
	·	
ⓐ 3×8−2+7	ASL will be present	in the upper
[®] 3(8) - 2(7)	right corner of a que	estion when
© 3×8-(2+7)	this PNP is chosen	
3 + 8 - 2 + 7	assessment.	
	Ó	Ö





Spelling Assistance provides various types of spelling assistance for a student with a disability. A student may receive this support if served by an ARD committee or Section 504 committee.

If a student is an EL with a disability, the decision is made by the ARD committee **in conjunction** with the student's LPAC. A student should be capable of organizing and developing ideas and understands the basic function and use of written language conventions (e.g., sentence structures, irregular verbs) BUT has a disability that is so severe that he or she cannot apply basic spelling rules or word patterns (e.g., silent letters, base words with affixes) to written responses.

Available as an online embedded PNP support on STAAR writing (composition) if a student routinely uses a similar tool during class instruction. For example, if a student uses a frequently misspelled word list or speech-to-text, then do NOT activate the online spelling assistance PNP. The student will use what he or she routinely uses in class.

Available on the STAAR Spanish online as an embedded PNP support for grade 4 writing.



Spelling Assistance (continued):

Example:

• **()** ∞ ? [€ STAAR Grade 7 Writing Question 1 of 31 Zoom Color Pause Help Logout Speak Audio Ø 艮 \mathbf{Z} 💥 Tools = Guideline Sticky Notes Writing Checklist Pencil Cark for Review Suggestions ★ ≯ ≥⁸ accomplish WRITTEN COMPOSITION: Expository It is easier to a acomplish a goal in advance 1. **READ** the information in the box below. because In 1961, President John F. Kennedy said that the United States should set a goal of landing an American on the moon by 1970. After much hard work and preparation, two Americans landed on the moon in 1969. **THINK** carefully about the following statement. Some people think it is easier to accomplish something if they set a goal in advance.





Supplemental Aids allow a student to use paper-based resources that assist in recalling information. A student may use this designated support if that student routinely, independently, and effectively uses it during classroom instruction and classroom testing.

Supplemental aids can be provided in the language that is most appropriate for the student.

It is not necessary to conceal or remove instructional or reference materials in the testing area, the classroom, or hallways unless they could assist a student with answering questions on the subject-area assessment being administered.

Supplemental aids should be individualized for each student. Students have different strengths and needs, so it is not appropriate to provide all students the exact same set of supplemental aids.

If a student writes on the supplemental aid while taking the state assessment, the supplemental aid must be destroyed after testing.

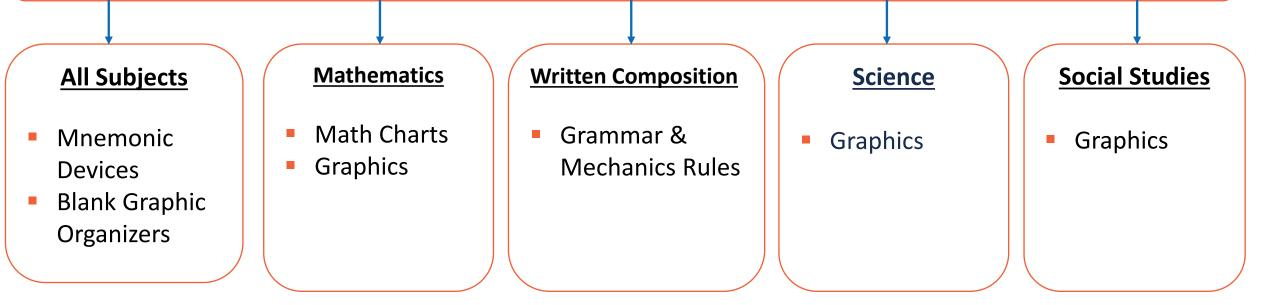


Supplemental Aids (continued):

Only the paper-based supplemental aids listed below are allowed on the state assessment.

NOTE: the TEA cannot make decisions on specific supplemental aids used for an individual student.

Examples of allowable and non-allowable supplemental aids are available in the Accommodations Allowable Supplemental Aids training presentation on TEA's Accommodation Resources webpage.



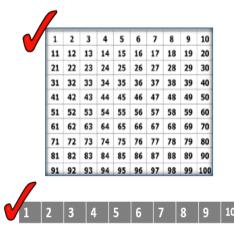
Supplemental Aids (continued):

REMEMBER: Multiplication and addition charts are considered calculation aids **NOT** supplemental aids.

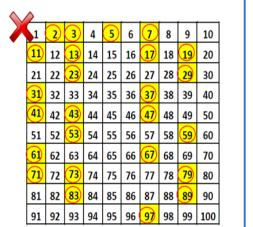


Mathematics: Number Chart

 ✓ A number chart (e.g., 100 chart) may be used, however all number charts MUST be in sequential order.



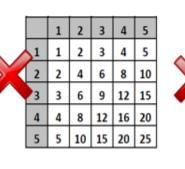
 Indicating special numbers (e.g., highlighting or circling prime numbers within the body of the chart is **NOT** allowed.





Mathematics: Number Charts v. Calculation Aids

A number chart with a sequence of numbers is allowable as a supplemental aid. However, number charts that identify and/or illustrate a calculation function (e.g., +, x) are **NOT** allowable as supplemental aids. A student **MUST** meet eligibility for the Calculation Aids policy to use these types of charts on an assessment. For more information please see the **Calculation Aids Policy** on the <u>Accommodation Resources</u> webpage or in the District and Campus Coordinator Resources.

Below are examples of charts that are considered calculation aids.







REMEMBER: Multiplication and addition charts are considered calculation aids.



1 + 1 = 2

2 + 2 = 4

3 + 3 = 6

4 + 4 = 8

5+5=10

6+6=12

7 + 7 = 14

8 + 8 = 16

9 + 9 = 18

10 + 10 =

20

Check for Understanding





- Overview of Designated Supports Requiring TEA Approval
- Supports that may be made available to students who have a TEA-approved accommodation request form (ARF)
- Eligibility decisions are made by the appropriate team of people at the campus level based on the eligibility criteria, and then an Accommodation Request Form is sent to TEA for determination
- Other determinations should be made in conjunction with the testing coordinator prior to submitting to ensure appropriateness

Policy documents located on the DCCR and Accommodation Resources Website





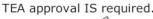
ARF

Complex Transcribing

This designated support allows a test administrator to record onto an answer document (or into the online testing platform) a student's dictated or signed responses to the writing prompts when a student with a disability is unable to accomplish this task independently.

- Intended for an extremely small group of students with disabilities
- TEA will provide, with any approved ARF, specific guidelines about how to transcribe the student's responses to the writing prompts, including how to indicate the student's spelling, punctuation, and capitalization







Mathematics Scribe

This designated support allows a test administrator to record a student's dictated mathematics scratch work and computations when a disabling condition prevents the student from accomplishing this task independently.

+ -× ÷

- The role of the mathematics scribe is to record the student's dictated scratch work and computations exactly as the student indicates.
- The test administrator may write the student's dictated scratch work and computations onto scratch paper, a chalkboard, white board, or the space in the student's test booklet.







Extra Day

This designated support allows a student with a disability an extra day to complete a state assessment.

NOTE: For grades 2–12 TELPAS, Extra Day only applies to the online and paper reading test and the online listening and speaking test. It does not apply to any holistically-rated domain, since those are assessed during authentic classroom activities and the same accommodations routinely used during classroom instruction are acceptable.

- Intended for an extremely small group of students with disabilities
- Students only permitted to test over two regularly scheduled, consecutive school days
- Each day of testing must not extend beyond seven hours







Designated supports that fall into this category are **only** for students who have unique needs that are not specifically addressed with any accessibility features or designated supports located on TEA's Accommodation Resources webpage. These designated supports are not intended to provide additional supplemental aids not listed as allowable, or for students who fail to meet established eligibility criteria for designated supports.

5

Other

- If a student requires double-sided test materials photocopied into single-sided sheets because they have a physical disability or have a disability that necessitates test materials be presented in a printed format other than a test booklet in order to prevent severe behaviors that could interfere with completion of the test, an ARF for Other should be submitted to TEA.
 These cases should be rare.
- TEA may provide additional procedures specific to the requested designated support if approved.



Accommodation Request Process

Online Accommodation Request Forms

should only be submitted for designated supports requiring TEA approval:

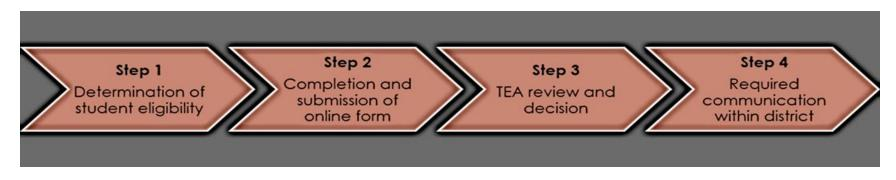
Complex Transcribing	Mathematics Scribe	+ - × ÷
 Extra Day	Other	Ş

- Link to form and training document found
 - On the Accommodation Resources webpage: <u>https://www.txetests.com/acc/</u>
- Open: October 2020
- Expiration date of approved requests is the day the last test is administered for the academic year or by June 30, 2021.



Accommodation Request Process

Accommodation Request Forms must be submitted to the Texas Education Agency (TEA) in a timely manner to allow committee members the ability to process and review requests, as well as communicate to districts the appropriate procedures for administering a TEA-Approved Designated Support.



Requests should be submitted no later than one week prior to the individual student's test administration window. For circumstances that require an accommodation request but occur after this time (e.g., newly enrolled student, medical emergency, updated admission, review, and dismissal (ARD) committee decision) the district testing coordinator should contact TEA's Student Assessment Division at 512-463-9536 and ask to speak to a member of the Accommodation Task Force for further instructions.



Accommodation Request Process

Accommodation requests must be approved by the TEA before a student can use the accommodation on a state assessment.

Documentation in the appropriate paperwork should state "pending TEA approval." Do NOT include confidential student information (request will be deleted and you will be asked to resubmit).

Example: student's first and last name, Social Security numbers, pages from an IEP, medical documents



Accommodation Request Form Provide the information requested below. Required fields are highlighted in yellow. Place the mouse cursor over the w if yourd like to see additional information.

	Provide the information requested below Required herds are nighting the only elow. Place the mouse cursor over the ∞ if you would like to see additional information.	
CONTACT INFORMATION District Austin ISD County/District/Compus Number 227 - 901 - 017 Commus Aliver High School Telephone (512) 841 - 9900 Susentres (culce NAME) First Name:Drifs Last Name:D	The district testing coordinator's (DTC) information is automatically filled out in the Contact Information section. If someone other than the DTC is completing this form, he or she will have to manually fill in contact information.	
Г Ассонноватион(s) 0	Accommodation Resources	
Des toom Once you begin making selections, some options will become unavailable. To reset all selection options, dick the "Clear Boxes" butto student.	n above. If this student needs accommodations for other subjects and/or for a different assessment program, dick the "Add Administration" button. Your current selections will be preserved. Male your selections for the additional administration(s) using the same select boxes. The Accommodation Request Form will accept up to 5 different administrations for one	
Submit ONE accommodation request per student, even if the student needs multiple accommodations and/or multiple subjects. You can enter up to 8 different administrations for one student.		
Accommodation Select One or More Photooogying Evitra Day Complex Transatting Mathematics Solite Other please decilite To solicit multiple Comile (key on Maci) Mathematice Ow Strucker with Hour Price Select Abo Administration. Ow Strucker (Could please 1 + Hour Price Select administration-subject_1 Select The Select Select Abo Administration. Ow Strucker (Could please 1 + Hour Price Select administration-subject_1 Select Abo Administration. Ow Strucker (Could please 1 + Hour Price Select administration-subject_1	All of your selections show up here, and you type the rationale in the yellow text box.	
ELICIBLITY CRITERIA AND RATIONALE If the student received this accommodation in a prior year, provide the Request ID number and the effectiveness of th Enter the Rationale in the textbox below.	re accommodation within your rationale. Character Court. 0 (Max. 3000 characters)	
A decide realized of the destruction of the start real of the start of	I Tracking number may be entered for district use. TEA does not use this information.	
ADMENISTRATIVE INFORMATION Local Tasking number SUPPORTING DOCUMENTATION Fyou have submitted the exact same attachments with a previous request, you do not poor to any one point. You may refer to Previous Request ID: EXEMPLEMENT	Enter the previous year Request ID for TEA to use as a reference when reviewing the request. If there is no previous request enter NA. Information must be entered to continue with the request.	
() True are not attaching files, please leave black.) Remove spoid character's form filesames (commas, apostrophes, spoid do not use Short hume or SSIN filesames. FIRA considerations apply to fifesame filename.1 Choose File) No file chosen Make contain that all information is correct before submitting your Accommod Make contain that all information is correct before submitting your Accommod	mit supporting documentation such as writing samples. Do not submit confidential student information such n an IEP or evaluations from physicians or diagnosticians. This information can be summarized above instead.	



Check for Understanding





Special Administration Requests

Because English and Spanish Content and Language Supports are embedded PNP accommodations presented in an online format, replicating these features in a paper version is not always possible.

Technology-based supports enable most students to test online; however, in instances in which the use of an accommodation is not feasible or appropriate, or if the administration of an online test is inappropriate due to a student's particular disability, a request may be made to the TEA for approval for a special administration.

- This process also applies to TELPAS reading.
- For students taking TELPAS Listening and Speaking, a special request may be made to the TEA for approval to assess holistically.



Special Administration Requests

Example situations when a request for a special administration of STAAR with Embedded Supports paper test is appropriate:

Seizures or migraines from looking at computer screen and frequent breaks do not work

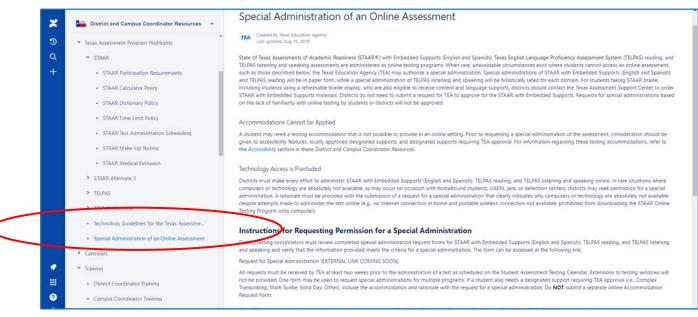
No access to technology because student is homebound with no internet connection available or student is in a juvenile detention facility and county does not allow online test application to be downloaded onto computers

 After multiple attempts throughout the year to acclimate the student to online testing, student becomes agitated or violent when beginning any practice test due to his or her disability



Special Administration Requests

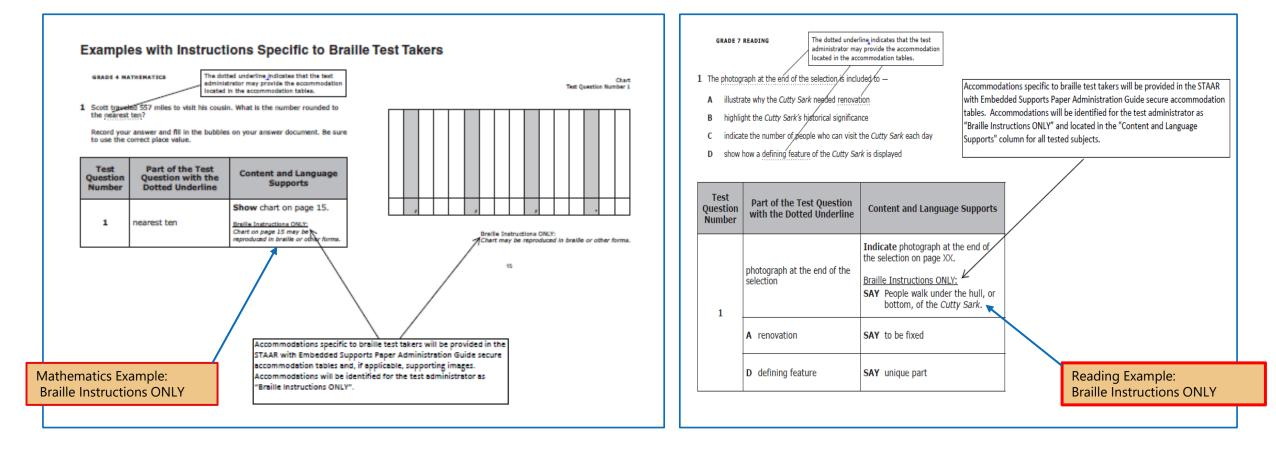
- The form is located on the District and Campus Coordinator Resources webpage under the Special Administration of an Online Assessment link.
- Students taking braille who are also eligible for Content and Language Supports will NOT need to submit a special administration request form for the paper STAAR with Embedded Supports.





Special Administration Requests

STAAR with Embedded Supports

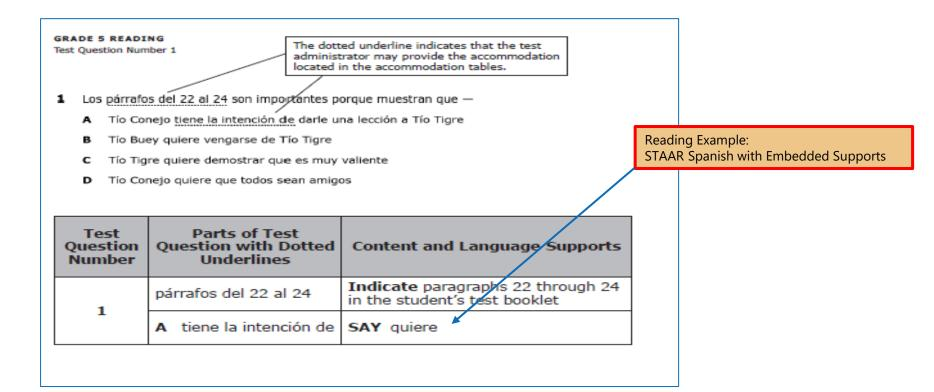




Special Administration Requests

STAAR Spanish with Embedded Supports

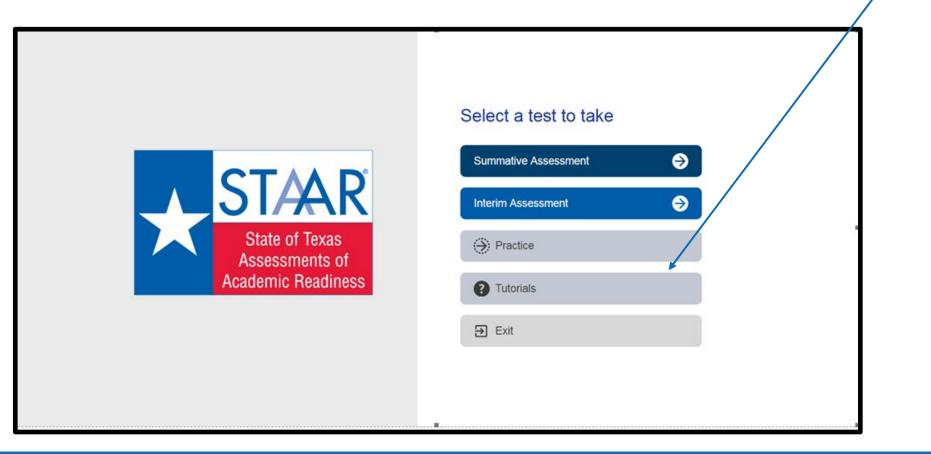
For students who are eligible for Content and Language Supports and take STAAR Spanish but cannot access the online assessment, a STAAR Spanish with Embedded Supports paper test may be requested.





STAAR Online Tutorials

When you open the STAAR online testing platform, you will see a menu of options, including "Tutorials."

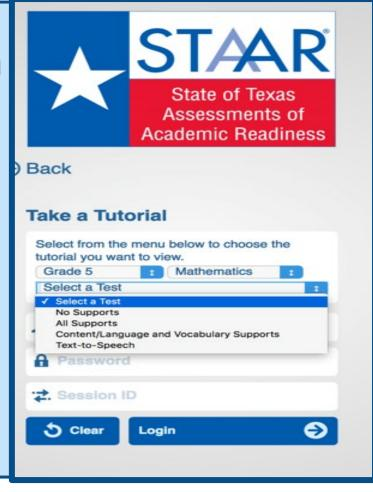




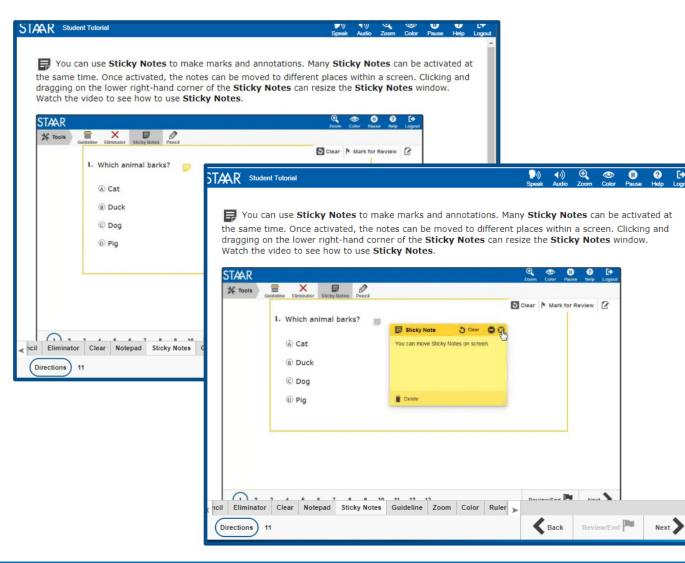
STAAR Online Tutorials

Once you select "Tutorials," you will be taken to a screen with several drop-down menus.

Choose the grade, subject, and test (i.e., available supports) you want to view.



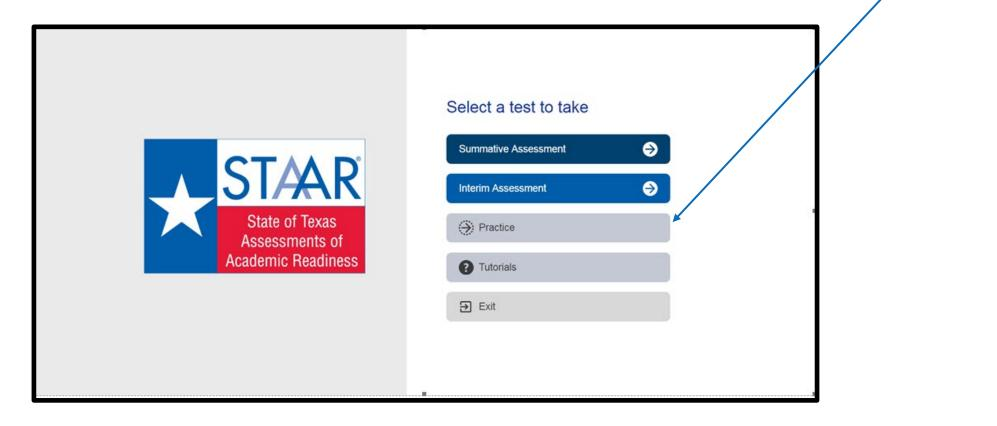
STAAR Online Tutorials



- Tabs at the bottom of the screen act as a table of contents. Each tab contains a page that explains the online feature/tool and provides a short video.
- Videos do not have sound except for the Speak and Audio videos, which only read aloud the text on the screen.
- The second page of each tab has a question that can be used to practice with the feature/tool you just learned about.
- The questions do NOT contain tested content but are only intended to practice using the feature/tool.



When you open the STAAR online testing platform, you will see a menu of options, including "Practice."





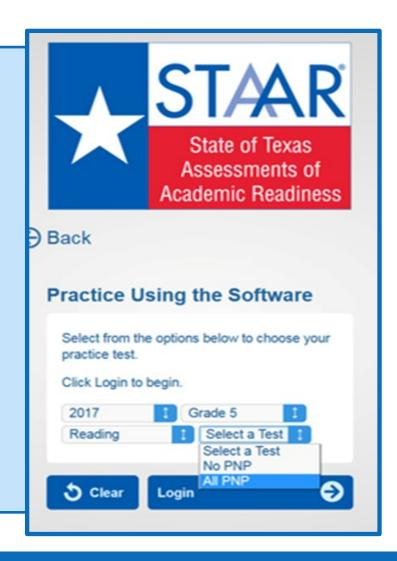
Here you will find released tests from 2017 and 2018.

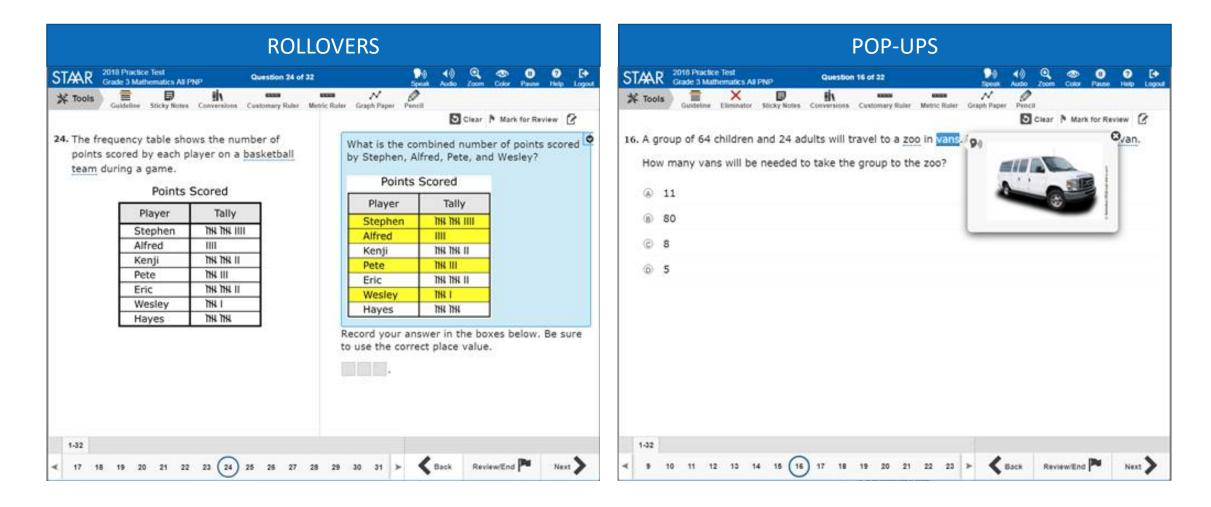
All PNP will include the following supports:

- Text-to-Speech (when available)
- Spelling Assistance (writing compositions only)
- Content and Language Supports

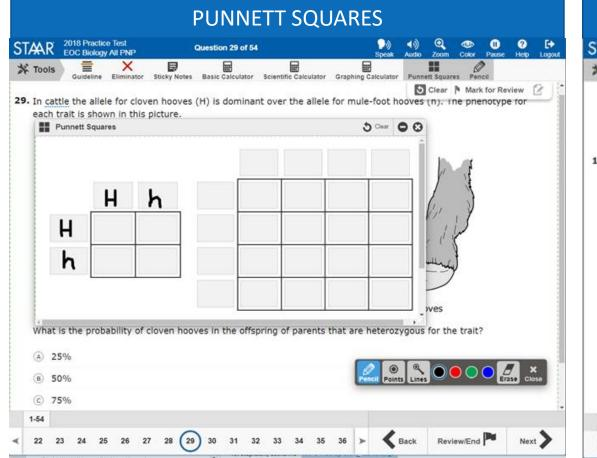
 Writing Checklists (writing compositions only)
 Punnett Squares (Biology)
 Pop-ups
 Rollovers

Prereading text (when applicable)









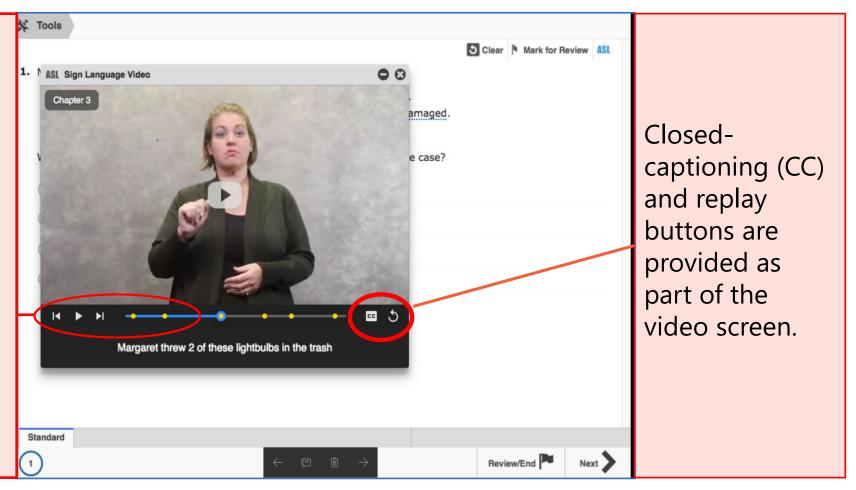
SPELLING ASSISTANCE 2018 Practice Test No 48) Q Q Q Q Q Q C+ Soeak Audio Zoom Color Passe Help Logo STAAR **Question 1 of 25** Grade 4 Writing All PNP -B X 0 X Tools Guideline Sticky Notes Writing Checklist Pencil O terriew 2 Suggestions wipeout WRITTEN COMPOSITION: Expository without I don't know of to the top wisout h 1. READ the following quotation. wideout missout I do not know of anyone who has miscut gotten to the top without hard work. -Margaret Thatcher THINK about all the hard work you do. It may be work you do at school, at home, or outside. WRITE about one type of hard work you do. Tell about your work and explain why it is so hard to do. Be sure to -· clearly state your central idea 100 Characters (53/1750) 1 2-5 6-9 10-16 17-25 K Back Review/End Next >

WRITING CHECKLIST			
Question 1 of 25	▶)) ●)) ●】		
Tools Guideline Sticky Notes Writing Checklist Pencil			
	🖸 Clear 隆 Mark for Review 📝 📤		
WRITTEN COMPOSITION: Expository	★ ★ ▷ □ □ B I U		
EAD the following quotation.	Getting to the top is hard work.		
	Writing Checklist S Clear 🗢 🕄		
I do not know of anyone who has gotten to the top without hard work.	Did I write one or two sentences that clearly explain the main point of my paper?		
—Margaret Thatcher	Do all my sentences help the reader understand my main point?		
IINK about all the hard work you do. It	Did I write my sentences in an order that makes sense?		
nay be work you do at school, at home, or utside.	Did I use specific details and examples to develop my ideas?		
RITE about one type of hard work you do. ell about your work and explain why it is so	Did I use specific words that helped me clearly explain my main point?		
ard to do.	Did I write in complete sentences using capital letters and correct punctuation?		
Be sure to —	Are all of my words spelled correctly?		
clearly state your central idea			
organize your writing 2-5 6-9 10-16 17-25	Characters (26/1750) 👻		
	Back Review/End P Next		

PREREADING TEXT 2018 Practice Test P) () Q () () () () Question 1 of 44 Grade 8 Reading All PNP Color Pause 0 = X 昂 Guideline Eliminator Sticky Notes Pencil S Clear N Mark for Review ead the selection and choose the best answer to each 1. Read the following dictionary entry. estion. this selection, the author recalls a devious adventure he and his brother, stretch \'strech\ n enny, took when they were young children. The boys' mother asks them to go 1. something that seems ly groceries from Miss Andrews' store. The author and Kenny have taken their beyond what is normal 2. the d, monochromatic gray wagon to the store many times, but this time the length or extent of an area 3. a thor has concocted a new plan. The author wants to explore a new street that continuous period of time 4. the off-limits to him and Kenny since it is near the busy Dallas Highway. After the bys buy their groceries from Mr. Byford, they begin their foray, or trip, down amount of elasticity of e forbidden street. On their way they pass behind businesses and see their something use through a vacant, empty lot. ad the selection to learn what happens with the boys' adventure beyond Which definition best matches the rrish Street. way the word stretch is used in paragraph 9? 0 The Road Almost Taken Not quite normal 0 (B) Definition 2 by Joe Holley 0 © Definition 3 I was 5 years old that summer afternoon when my brother and 0 (o) Definition 4 I set off on our daring adventure. Kenny was 3. Our prairie schooner, our Pinta-Niña-Santa Maria, was our little gray wagon. It used to be a little red wagon, but it had gotten 8-15 16-30 31-39 40-44 Back Review/End Next 2 3 4 5 6 7

ASL videos will allow students to play, rewind, and fast forward signed videos. Specific chapters, or parts of the question, are marked by dots that appear along the video track. These dots, or chapters, will allow students to go back and review specific parts of the video (e.g., answer choice) as needed.

American Sign Language (ASL) Videos-PNP





Refreshable Braille-PNP

- Available on STAAR online as a PNP providing screen reader support for refreshable braille displays with JAWS software.
- Available in reading, writing, and social studies.
- Currently not available for math and science assessments.
- Format of the assessment
 - Left justified
 - Text is streamlined to allow for continuous reading of text.
 - Questions will directly follow passages.
- Content and Language Supports are currently not available for refreshable braille/screen readers.
 - Content and Language Supports can still be available for students taking the braille assessments. Instructions for how to administer these supports to students can be found in the front matter of the STAAR with Embedded Supports Paper Administration Guide.



Refreshable Braille-PNP

It is important for technology staff to set up devices for administrations prior to testing.

Prior to beginning a test using a refreshable braille display, a JAWS Help screen is provided to orient the test taker to the regions within the test. A student should practice interacting with this online PNP prior to testing day.

STAAR false

Test Information and JAWS Help

About This Test

Page Structure

The test content is divided into several regions. You may come across the following regions:

- A "main" region, which indicates the start of the main content.
- A "Reference" region, which includes a reading passage.
- A "Directions" region, which gives you instructions for answering the questions.
- A "Highlight" region, which presents highlighted text in the passage. You must press the "Turn Highlights On" button in the "Passage Announcements" toolbar to activate this region.
- An "Orientation" region, which tells you more about the test question.
- · A "Question" region, which presents the actual test question.
- A "Response" region, which is where you answer the question.
- A "Your Selections" region, which presents your selected answer within the passage content.
- A "navigation" region that includes buttons for going to the next



Next

Refreshable Braille-PNP

X Tools		Tools thousands of books, I am as ravenous as ever. "Hunger for Books" © 1999 by Scott Russel Sanders, from his book The Country 1999; Anornee by permission of the autor.	of Language (Mixweed Editions,	
State of Texas Assessments of Academic Readiness		Clear Read the two selections. Click on the tab to selection. Then answer the questions that foll The Low-Tech Appeal of Description <i>Prese Libraries</i> <i>by Margret Aldrich</i> The Atlantic <i>July 27, 2014</i> The "take a book, return a book" boxes are catching where Kindles and brick-and-mortar libraries abour When a 36-year-old bibliophile in Daegu, South Korea, sat down at his Consumers and consult the	sw. ••••••••••••••••••••••••••••••••••••	ලටු අතු ලට ලට [+ Zoom Color Pissos Help Logos
English I		2 3 4	Use "Hunger for Books" to answer the following question.	
April 2018			2. The author uses descriptive examples in paragraph 4 to $-$	
			emphasize that libraries contain many types of books differentiate between childhood expectations and adult	
			experiences	
			 illustrate the power that books have to expand the imagination reflect on the ways that libraries have changed over the years 	
Copyright © 2018, Texas Education Agency. All rights reserved. Reproduction of all or portions of this work is prohibited without express written permission from the Texas Education Agency.			Clear N Mark for Review	
			Use "The Low-Tech Appeal of Little Free Libraries" to answer the following question.	
			 In paragraph 12, people who act in <i>altruistic</i> ways are — (a) selfless 	
\leftarrow in \rightarrow	Next 💙		() Junitad 1 24 58 9 (2 3 4 ← 10 ⊕ →	Back Review/End P Next

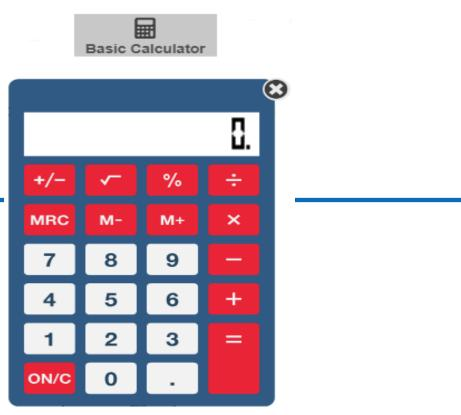


Basic Calculator-PNP

Universal tool for grade 8 math and science, Algebra I, Algebra II, and Biology.

Available as PNP for:

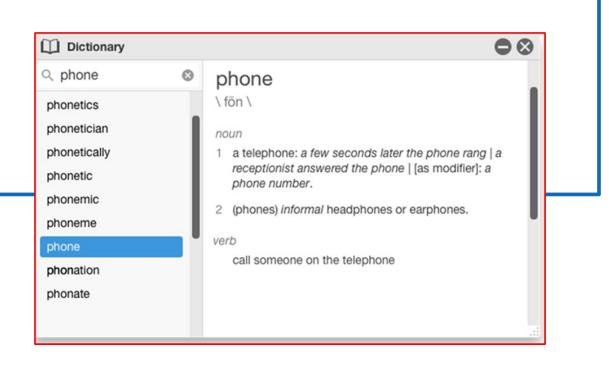
- Grades 3–7 English Mathematics,
- Grade 5 Science
- Grades 3–5 Spanish Mathematics, and
- Grade 5 Spanish Science



Dictionary Tool- Reading and Writing

Available for all students taking the online versions of :

- STAAR grades 3-8 reading tests
- STAAR grades 4 and 7 writing tests
- STAAR Spanish grades 3-5 reading tests
- STAAR Spanish grade 4 writing test
- STAAR English I, II, and III tests





Training Reminders

Designated Supports Topics

- understanding accessibility policies
- ensuring that testing personnel have a current list of each student's allowed or approved accessibility features and designated supports
- ensuring that test administrators giving an oral administration are thoroughly trained in oral administration procedures
- ensuring that test administrators giving an oral administration have the same form number of the test as the student(s)
- ensuring that test administrators understand TEA guidance in the STAAR Oral and Signed Administrations Educator Guide regarding administering an oral administration for a reading test form with embedded writing field test items
- collecting materials and preparing designated supports for eligible students
- preparing testing locations for students who need certain designated supports or accessibility features (e.g., oral administration, individual or small-group administration)

TEA

Training Reminders

Test administrators who will be providing an oral administration should be familiar with content-specific terms and symbols associated with the content-area assessment.

Test administrators who have permission to view secure materials in order to provide an approved accommodation or as part of the program-specific test administration process must complete the appropriate section of the test administrator oath.



Accommodations in Unexpected or Emergency Situations

When an unexpected or emergency situation (e.g., broken arm, lost eyeglasses) occurs just prior to or on the day of the state assessment, it may or may not be necessary to contact TEA. After testing, document the accommodation used on the answer document or in the STAAR Assessment Management System.

Step 1: No need to contact TEA

Make available Accessibility Features which are allowed for any student.

Step 2: No need to contact TEA

Make available locally-approved Designated Supports. Consideration should be given to accommodations that the student can independently use.

Step 3: Contact TEA

If the student's needs cannot be met with Step 1 or 2, contact a member of the Accommodations Task Force at TEA. The district testing coordinator may need to submit an Accommodation Request Form.



Proctor Codes for Signed Online Administrations

For students who are deaf or hard-of-hearing who are eligible for

- Oral/Signed Administration, AND
- Content and Language Supports

Students will take the STAAR online but are not able to access text-to-speech. ASL videos are available as an embedded PNP support; however, these are not available for Content and Language Supports. **A test administrator (TA) will need to sign this information for the student.** If a student does not use ASL or needs signed support for some of the signs in a video, the TA may need to assist with the signing.

A signed administration is allowed for those parts of the test that can be read aloud. Test administrators should be trained using the STAAR Oral and Signed Administrations Educator Guide and also read the specific guidelines for signing test content included in the General Instructions for Administering State Assessments to Students Who are Deaf or Hard of Hearing document.



Accommodation Codes: STAAR Paper Tests

MARK THE APPROPRIATE BUBBLE IF ANY OF THESE SPECIFIC ACCOMMODATIONS WERE AVAILABLE TO A STUDENT.

STAAR Paper Accommodation	Accommodation Code *
Calculator	MC
Designated Support(s)	DS
Extra Day	XD
Large Print	LP
Oral/Signed Administration	OA
Spelling Assistance	EE
Screen Reader- Refresh/Braille	BR

*MARK THE DS BUBBLE TO INDICATE THAT A DESIGNATED SUPPORT NOT LISTED ABOVE WAS AVAILABLE TO THE STUDENT.



Accommodation Codes: STAAR with Embedded Supports Online Tests

STAAR with Embedded Supports Online	Accommodation codes
ASL Videos	V
Calculator	Μ
Designated Support(s)	D
Content and Language Supports	R
Extra Day	XD
Oral/Signed Administration (via Text-to-Speech)	Т
Speech-to-Text	S
Refreshable Braille	В
Spelling Assistance	E



Accommodation Codes: STAAR with Embedded Supports/Braille Paper Tests

NOTE: To ensure they receive paper-based materials, register students who will test online with refreshable braille support for a braille **paper** test before the precode window closes. After the precode window closes, update their registrations to **online** with refreshable braille.

STAAR with Embedded Supports/Braille Paper	Accommodation Code
Braille	BR
Calculator	MC
Designated Support(s)	DS
Extra Day	XD
Large Print	LP
Oral/Signed Administration	OA
Spelling Assistance	EE



Accessibility Information Resources

- Allowable Supplemental Aids
- Technology Guidelines
- Technology Use Guidelines Presentation (2020-2021 update coming soon)
- Accommodations in Unexpected or Emergency Situations
- TEA-Approved Accommodations Procedure documents:
 - Math Scribe
 - Extra Day
 - Complex Transcribing STAAR
 - Complex Transcribing TELPAS
- STAAR and STAAR Spanish with Embedded Supports Non-Secure Front Matter
- General Instructions for Administering Large-Print State Assessments

- General Instructions for Administering State Assessments to Students Who are Deaf or Hard of Hearing
- General Instructions for Administering Braille State Assessments
- STAAR Oral and Signed Administrations Educator Guide (Updated 3/12/20)
- Educator Guide to Accessibility within the STAAR Program
- Font and Point Size Matrices for STAAR, STAAR Spanish, and TELPAS
- Parent Resource: Designated Supports Available for STAAR, STAAR Spanish, and TELPAS





TELPAS Updates for 2020–2021

NO major changes for TELPAS for 2020–2021



- TELPAS Reading online testing window extension
- TELPAS Writing electronic record collection allowed and electronic rating assignment collaboration
- TELPAS Writing Collection Cover Sheet updated



TELPAS Overview

- TELPAS annually assesses the progress that English learners (ELs) make in learning the English language.
- All K-12 students classified as LEP/EL in the Public Education Information Management System (PEIMS) are required to participate in TELPAS, including those who have parents who have declined bilingual/English as a Second Language (ESL) program services.





TELPAS Components

Grades K-1	Grades 2-12
 Holistically-rated assessments in listening, speaking, reading, and writing Classroom observations and student interactions 	 Online test for reading, listening, and speaking Holistically-rated student writing collection



Exceptions

There are exceptions to an EL being assessed in one or more language domains.

- An EL receiving special education services
 - Decision must be made by ARD committee in conjunction with the LPAC.
 - Participation must be considered on a domain-by-domain basis.
 - Reason for not assessing student must be well-supported and documented.
 - An EL from another Texas school district, state, or country who enrolls on or after the first day of the TELPAS testing window
 - Will not be assessed by receiving district in the holistically-rated domains.
 - Is required to take the TELPAS reading test and the listening and speaking test



Special Administration of TELPAS

- In rare circumstances that prevent a student from testing online, TEA may grant approval for a special administration of a TELPAS online test (reading or listening and speaking) for grades 2–12.
 - Accommodations cannot be applied
 - Technology access is precluded
- The decision to recommend a special administration of TELPAS must be determined by the appropriate team of people at the campus level (e.g., RTI team, student assistance team, 504 team).
- TELPAS reading requests are for paper versions, while TELPAS listening and speaking requests are for holistic assessments that require training and calibration to administer. Request can be found on the <u>Coordinator Resources</u>.

Special Administration of an Online Assessment



State of Texas Assessments of Academic Readiness (STAAR[®]) with Embedded Supports (English and Spanish), Texas English Language Proficiency Ass administered as online testing programs. When rare, unavoidable circumstances exist where students cannot access an online assessment, such as tho administration. Special administrations of STAAR with Embedded Supports (English and Spanish) and TELPAS reading will be in paper form, while a spe domain. For students taking STAAR braille, including students using a refreshable braille display, who are also eligible to receive content and language s with Embedded Supports materials. Districts do not need to submit a request for TEA to approve for the STAAR with Embedded Supports. Requests for districts will not be approved.

Accommodations Cannot be Applied

A student may need a testing accommodation that is not possible to provide in an online setting. Prior to requesting a special administration of the asse designated supports, and designated supports requiring TEA approval. For information regarding these testing accommodations, refer to the Accessibil

Technology Access is Precluded

Districts must make every effort to administer STAAR with Embedded Supports (English and Spanish), TELPAS reading, and TELPAS listening and spear as may occur on occasion with homebound students, JJAEPs, jails, or detention centers, districts may seek permission for a special administration. A ra clearly indicates why computers or technology are absolutely not available despite attempts made to administer the test online (e.g., no Internet connec the secure browser application onto computer).

Unable to Participate in One Domain of TELPAS

For students who are ARD exempt in one domain of the TELPAS listening and speaking assessment, districts may request a special administration. Upor Holistic rating training will be required for the student's rater.

Instructions for Requesting Permission for a Special Administration

District teeting coordinators must review completed special administration request forms for STAAR with Embedded Supports (English and Spanish), TE meets the criteria for a special administration. The form can be accessed at the following link:


Request for Special Administration

All requests must be received by TEA at least two weeks prior to the administration of a test as scheduled on the Student Assessment Testing Calendar special administrations for multiple programs. If a student also needs a designated support requiring TEA approval (i.e., Complex Transcribing, Math Sc special administration. Do **NOT** submit a separate online Accommodation Request Form.

Once TEA has approved the request for a special administration of STAAR with Embedded Supports (English and Spanish) or TELPAS reading, a materia the special administration of TELPAS listening and speaking, students will need to be holistically rated in both domains. Upon approval of a special admi supplemental instructions for the special administration.



TELPAS Manuals: Raters and Test Administrators

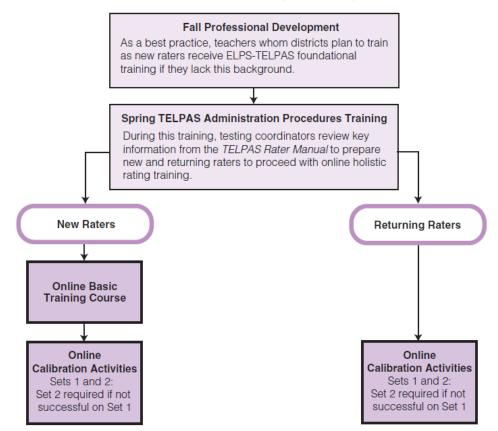


- TELPAS Rater Manual will only be online and not shipped to districts.
 - TELPAS Test Administrator Manual will be online as well as printed and shipped to districts. Districts should update manual counts by the date specified in the Calendar of Events.

Both manuals will be posted on the <u>TELPAS Resources</u> webpage and in the *District and Campus Coordinator Resources* (DCCR).

Holistic Training Required

- New raters in grades K-1 (and those that have not completed calibration in the last 3 school years) complete an online basic training course, which includes practice rating activities for each language domain – listening, speaking, reading, and writing.
- New raters in grades 2-12 (and those that have not completed calibration in the last 3 school years) complete an online basic training course and practice rating activity in the domain of writing.
- New raters and returning raters complete calibration activities to ensure that they are prepared to apply the PLD rubrics consistently and accurately.



Grades K–12 Holistic Rating Training Flowchart



TELPAS Rater Resources – Training Purposes

	K-1 Raters	2-12 Raters
For training purposes:	 K-12 Listening PLDs K-12 Speaking PLDs K-1 Reading PLDs K-1 Writing PLDs 	 2-12 Writing PLDs If approved for a special administration of listening and speaking test, 2-12 raters will also need: K-12 Listening PLDs K-12 Speaking PLDs

For easier access, the proficiency level descriptors (PLDs) will be in an appendix of the *TELPAS Rater Manual*.



TELPAS Rater Resources – Rater Purposes

	K-1 Raters	2-12 Raters
For rating	K-12 Listening PLDs	2-12 Writing PLDs
purposes:	K-12 Speaking PLDs	TELPAS Student Rating Roster
	K-1 Reading PLDs	Writing Collection Cover Sheet
	K-1 Writing PLDs	 Writing Collection Verification
	TELPAS Student Rating	Checklist
	Roster	If approved for a special
		administration of listening and speaking test, 2-12 raters will also
	need:	
		 K-12 Listening PLDs
		 K-12 Speaking PLDs

For easier access, the PLDs will be in an appendix of the *TELPAS Rater Manual*.



TELPAS Writing Collections: Centralized Raters

- Districts have the option to designate one or more centralized raters to rate TELPAS grades 2-12 writing collections districtwide, campuswide, or by grade level.
 - The centralized raters will still have to meet the TELPAS rater requirements (training and calibration).
 - Exception: This <u>does not</u> apply to raters of students that have been approved for a special administration of the TELPAS listening and speaking assessment.



TELPAS Writing Collections: Centralized Raters

- Teachers of ELs in 2-12 are still required to assemble an EL's writing collection to be rated.
- Districts using centralized raters will need to develop their own process to gather the writing collections districtwide, campuswide, or by grade level.
- Teachers assembling the writing collection(s) are required to receive TELPAS administration procedures training in order to ensure that writing collections are assembled appropriately.



K-1 Rater Credentials

- A teacher (including a substitute teacher) selected to rate an EL must
 - have the student in class at the time of the spring assessment window
 - be knowledgeable about the student's ability to use English in instructional and informal settings
 - hold valid Texas education credentials, such as a teacher certificate or permit
 - be appropriately trained in the holistic rating process
 - rate the student in all eligible domains
- Raters may include bilingual teachers, ESL teachers, general education teachers, gifted and talented teachers, and teachers of enrichment subjects. Paraprofessionals may not serve as raters.



2-12 Rater Credentials (writing only)

- A rater does not need to have the student in class at the time of the spring assessment.
- The rater (including a substitute teacher) selected to rate an EL must
 - hold valid Texas education credentials, such as a teacher certificate or permit
 - be appropriately trained in the holistic rating process*
- It is important to note that teachers are still required to assemble writing collections.
- Districts that designate centralized raters (districtwide, campuswide, or by grade levels) will need to develop their own process to gather and verify the writing collections.
- Paraprofessionals may not serve as raters.

*Please note that districts, at their discretion, can implement additional requirements for grades 2-12 raters of writing collections.



2-12 Rater Credentials (listening, speaking, and writing)

- In rare circumstances, an EL may be approved for a special administration for the listening and speaking domains. In this situation, the teacher must rate the student in all the eligible domains.
- A teacher (including a substitute teacher) selected to rate an EL must
 - have the student in class at the time of the spring assessment window
 - be knowledgeable about the student's ability to use English in instructional and informal settings
 - hold valid Texas education credentials, such as a teacher certificate or permit
 - be appropriately trained in the holistic rating process
 - rate the student in all eligible domains
- Raters may include bilingual teachers, ESL teachers, general education teachers, gifted and talented teachers, and teachers of enrichment subjects.
 Paraprofessionals may not serve as raters.

TEA

Check for Understanding





TELPAS Resources

Resource	Purpose	Audience
<u>TELPAS and</u> <u>TELPAS Alternate</u> <u>Educator Guide</u>	Provides an overview of TELPAS and TELPAS Alternate and serves to support effective implementation of the Texas English Language Proficiency Standards (ELPS) and PLDs to guide instruction	Administrators, Coordinators, Teachers
<u>TELPAS Training</u> <u>PowerPoints</u>	Provide introductory training resources for educators, raters, and administrators/coordinators to use to build foundational knowledge of TELPAS	Administrators, Coordinators, Teachers
<u>TELPAS Reading,</u> <u>Listening, and</u> <u>Speaking</u> <u>Blueprints</u>	Provides districts with the test blueprints (reading, listening, and speaking)	Administrators, Coordinators, Teachers



TELPAS Resources (continued)

Resource	Purpose	Audience
<u>TELPAS Speaking</u> <u>Rubrics</u>	Derived from the TELPAS proficiency level descriptors (PLDs) and demonstrates the number of score points that a student can achieve based on their performance on each speaking test item	Administrators, Coordinators, Teachers
<u>TELPAS Released</u> <u>Tests</u>	Available for reading, listening, and speaking in the online interface and can be used to administer to students for diagnostic purposes	Administrators, Coordinators, Teachers, Students
TELPAS Tutorial	Assists students to become familiar with online TELPAS tests (navigating through tests, online tools, and interaction with listening and speaking test items)	Administrators, Coordinators, Teachers, Students



TELPAS Resources (continued)

Resource	Purpose	Audience
TELPAS Listening and Speaking Practice Sets	Created to help students become familiar with online listening and speaking test items and to practice recording speaking responses	Administrators, Coordinators, Teachers, Students
TELPAS Microphone and Headset Check	Available in the TestNav app under the "Practice Tests" link for districts to test connection, recording, and audio playback of headsets prior to utilizing the TELPAS tutorial, listening and speaking practice sets, released tests and definitely before testing	Administrators, Coordinators, Teachers
TELPAS Parent Resources	Provides parent resources that include TELPAS FAQs and TELPAS parent tips for all language domains	Administrators, Coordinators, Teachers, Parents



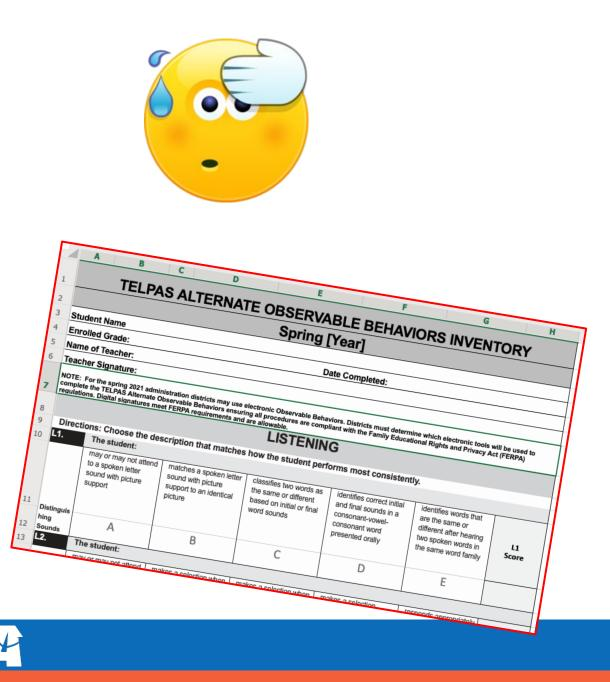
TELPAS Alternate

TEA

TELPAS Alternate Updates

NO major changes for TELPAS Alternate for 2020–2021

- TELPAS Alternate testing window extension
- New spreadsheet for electronic collection of Observable Behaviors available under TELPAS Alternate resources webpage



What is TELPAS Alternate?

- A holistic inventory that assesses the language domains of listening, speaking, reading, and writing for students with significant cognitive disabilities in grades 2-12
- Aligned to the Texas English Language Proficiency Standards (ELPS)
- Based on alternate Proficiency Level Descriptors (PLDs) created to address the specific access needs of this population





Who takes TELPAS Alternate?

- Students taking TELPAS Alternate are English learners in grades 2-12 who have significant cognitive disabilities and who are in the process of acquiring English proficiency in listening, speaking, reading, and writing.
- These students have one or more disabilities that significantly limit their intellectual functioning, as shown by their ability to plan, comprehend, and reason, and their adaptive behavior, as shown by their ability to apply social and practical skills.





Who is assessed with TELPAS Alternate?

Grades K – 1	 No TELPAS Alternate for K-1 at this time. All ELs, including students receiving special education services, will take TELPAS K-1 holistically rated assessment for all four language domains.
Grade 2	 Participation requirements are available on TEA's <u>TELPAS Alternate Resources</u> webpage. ARD committees, in conjunction with the LPAC, are required to review the participation requirements and determine and document student eligibility for TELPAS Alternate.
Grades 3 - 12	 Participation requirements are available on TEA's <u>TELPAS Alternate Resources</u> webpage. ARD committees, in conjunction with the LPAC, are required to determine and document student eligibility for TELPAS Alternate. If the student is LEP/EL and is eligible for STAAR Alternate 2, he or she will take TELPAS Alternate.



TELPAS Alternate Participation Requirements

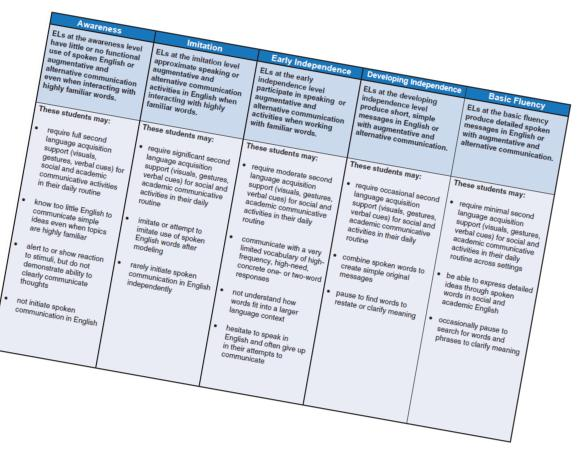
	Name	Grade Date		-	
lame of	District Personnel Completing Form	Position			
langua	ocument is intended to guide the admission, review, and dismissal ge proficiency assessment committee (LPAC), when determining t ment to administer to English learners (ELs) in grades 2–12.	(ARD) committee, in conjunction wi he appropriate English language pro	th the ficiency		Grade Date
	If TELPAS Alternate is being considered for a student's grade 2 year, th must review questions 1–6 below and select Yes or No as it applies to justification that contains evidence that the student meets the criterio	the student. Each Yes answer requires		action in all in	structional settings? O Yes O
Grade 2	Alternate, the answer to questions 1–6 must be Yes. If the answer to a be assessed with TELPAS.	any one of the questions is No , the stude	ent must	ghly Id academic	Enter justification that must include data from the EL's IEP, progress monitoring, and/or the FIE:
Ũ	If the ARD committee determined that the student met eligibility crite "No Authentic Academic Response" or a "Medical Exception," the stu- administration of TELPAS Alternate.	ria for TELPAS Alternate and also qualif dent will not be required to participate i	ies for in the	sroom thods to if discrete	This text box has a 450-characte
: 3-12	If a student entering grades 3–12 has been identified in PEIMS as limit committee has followed state guidelines to determine the student's pu will be assessed with TELPAS Alternate. The STAAR Alternate 2 partici students, so questions 2–6 below do not need to be answered.	articipation in STAAR Alternate 2, the st	udent	idualized potent areas.	
Grades 3–12	If the ARD committee determined that the dudent met eligibility crite "No Authentic Academic Response" or a "Medical Exception," the stu administration of TELPAS Alternate.				
1. Isti	he student identified in PEIMS as LEP/EL?	O Yes	O No	vel TEKS throu	gh prerequisite skills? O Yes O
2. Doe	es the student have a significant cognitive disability?	O Yes	O No	nly modifications	Enter justification that must include data from the EL's IEP, progress
indivi incluc diagn with Resul comp defici as per mone	nittee and must be based on the student's most recent full and idual evaluation (FIE) conducted by the multiticiciplinary team that des a licensed specialist in school psychology (LSSP), educational nostician, or other appropriately certified or licensed practitioner experience and training in the area of the disability. AND its from the FIE must indicate a deficit in the student's ability to plan, rehend, and reason. FIE results must also indicate adaptive behavior its that limit a student's ability to apply social and practical skills such rsronal care, social problem-solving skills, dressing and eating, using us and other functional skills across life domains. It is unlikely to see	and adaptive evaluation informati This text box has a 450-char limit.		evel vels below 7–9 levels	This text box has a 450-characte limit.
	e types of results in an FIE of a student with a high-incidence ility only, such as a specific learning disability or speech impairment.			s significant co	gnitive disability and 9 Yes 9
	es the student require specialized, extensive supports to access the de-level curriculum and environment?	O Yes	O No	a student's as, location of distress, or	Enter justification that must include data from the EL's IEP, progress monitoring, and/or the FIE:
	ral regulations mandate that all students have access to grade-level culum. A student with a significant cognitive disability requires ssive, repeated, specialized supports and materials beyond the	Enter justification that must includ from the EL's individualized educat program (IEP), progress monitoring the FIE:	ion j, and/or		This text box has a 450-charactelimit.
 Feder curric exten suppo mate- genei A stur behar stude 	ort typical peers require. The student uses substantially modified rials to access information in alternate ways to acquire, maintain, ralize, demonstrate and transfer skills across all settings. AND dent with a significant cognitive disability demonstrates adaptive viors that are significantly impaired. This most likely will impact the nt's ability to live independently and will require specialized	This text box has a 450-char limit.	acter		
 Feder curric exten suppo mater gener A stur behar stude suppo 	rials to access information in alternate ways to acquire, maintain, ralize, demonstrate and transfer skills across all settings. AND dent with a significant cognitive disability demonstrates adaptive viors that are significantly impaired. This most likely will impact the		actor	to participate	in TELPAS Alternate.

- Participation requirements (in English and Spanish) for grades 2-12 are available on TEA's <u>TELPAS</u> <u>Alternate Resources</u> webpage.
- Participation requirements are intended to guide the ARD committee, in conjunction with the LPAC, when determining the appropriate English language proficiency assessment to administer to ELs.
- Documentation of eligibility is different for students in grade 2 compared to students in grades 3-12.
- For student in grades 3-12, the LPAC will answer question 1: "Is the student identified in PEIMS as LEP/EL?" and initial the assurances in Step II.



Alternate Proficiency Level Descriptors (PLDs)

- The Alternate PLDs are domain-specific and define how well ELs at the five proficiency levels are able to understand and use English in social and academic settings.
- The descriptors show the progression of second language acquisition from one proficiency level to the next and serve as a road map to help teachers tailor instruction to the linguistic needs of ELs.
- Located on the <u>TELPAS Alternate Resources</u> webpage.





What are Observable Behaviors?

- The "questions" are called Observable Behaviors. Each Observable Behavior describes characteristics that students learning English demonstrate as they gain proficiency.
- Test administrators, based on their knowledge of a student's English language skills over a period of time, will make holistic judgments across all four domains of English language proficiency (listening, speaking, reading, writing) using alternate ELPS-aligned observable behaviors.

R2.	The student:				
Decoding	may or may not attend to familiar word/picture combinations	matches familiar word/picture combinations to identical word/picture combinations	selects requested high-frequency words from a group of words	decodes words or phrases consisting of a few simple high- frequency words	decodes longer phrases or sentences with some unfamiliar words
	A	B	©	D	E

Sample Observable Behavior for Decoding



Observable Behaviors: Notes Version

 A "notes version" of the Observable Behaviors can be found on TEA's <u>TELPAS</u> <u>Alternate Resources</u> web page. It is available so that educators can become familiar with the Observable Behaviors and practice using them during the school year.

L3.	The student:				
Using Vocabulary	may or may not attend to a single spoken social or academic word with picture support	matches a single spoken social or academic word with picture support to an identical picture	selects a picture corresponding to a spoken social or academic word from a group of pictures	selects a requested word/picture combination of a recently learned vocabulary word from a group of word/ picture combinations	participates in a short discussion that includes recently learned academic vocabulary



Observable Behaviors with Classroom Examples

- Texas teachers developed classroom examples to help test administrators better understand the descriptions of student performance for each Observable Behavior.
- Elementary and secondary examples describe one way that students could demonstrate each skill across the five levels of proficiency.

L8.	8. The student:				
Following Directions	may or may not attend to one-word directions with picture support	follows one-word directions with picture support	follows one-word directions	follows familiar multi-word single- step directions	follows multistep directions
Elementary	Student does not stand when given the one-word direction "stand."	Student stands when given the direction "stand" with picture support.	Student stands when given the one-word direction "stand."	Student follows the directions "stand up," sit down," and "raise your hand."	Student follows the directions "stand up, walk to the door, and wait quietly."
Secondary	Student does not walk when given the one-word direction "walk."	Student walks when given the direction "walk" with picture support.	Student walks when given the one-word direction "walk."	Student follows the directions "walk to door," "walk to the restroom," and "wash your hands."	Student follows the directions "stand up, walk to the restroom, and wash your hands."

An accessible version of the Observable Behaviors and classroom examples can be found on TEA's <u>TELPAS Alternate</u> <u>Resources webpage</u>.



Using the Classroom Examples

- The purpose of each example is to illustrate how a student could demonstrate the skill at each proficiency level.
- There are many other classroom activities that could be used as examples for the Observable Behaviors.
- These examples are not intended to be used as test questions or performance tasks for teachers to replicate, although using them for this purpose is acceptable if needed.
- Teachers are encouraged to use their own activities in the regular classroom setting when determining a student's ability to understand and use English.



Check for Understanding





TELPAS Alternate Training

- TELPAS Alternate Test Administrator Manual
- A series of training PowerPoints is available on TEA's TELPAS Alternate Resources webpage. Each PPT can be reviewed by in about 10-15 minutes.
 - Introduction to TELPAS Alternate
 - TELPAS Alternate Student Eligibility
 - TELPAS Alternate Accessibility
 - <u>TELPAS Alternate Listening Domain</u>
 - TELPAS Alternate Speaking Domain
 - <u>TELPAS Alternate Reading Domain</u>
 - TELPAS Alternate Writing Domain
 - TELPAS Test Administration



While the PPTs are not required, TEA highly recommends that test administrators rating students using TELPAS Alternate view these PPTs to become familiar with unique aspects of a TELPAS Alternate administration.



TELPAS Alternate Resources

Resource	Purpose	Audience
<u>TELPAS and</u> <u>TELPAS Alternate</u> <u>Educator Guide</u>	Provides an overview of TELPAS and TELPAS Alternate and serves to support effective implementation of the ELPS	Administrators, Coordinators, Teachers
Participation Requirements	Used by ARD committees in conjunction with the LPAC to make decisions about TELPAS Alternate	Members of ARD committees and LPACs
<u>Observable</u> <u>Behaviors (Notes</u> <u>Version)</u>	Measures the student's use of English and contain a notes section that can be used to become accustomed to TELPAS Alternate prior to the assessment window	Teachers



TELPAS Alternate Resources (continued)

Resource	Purpose	Audience
Parent Brochure	Communicates (English and Spanish) basic information about TELPAS Alternate	Parents
<u>Test</u> <u>Administration</u> <u>Manual</u>	Contains instructions covering the responsibilities of test administrators and the observable behaviors used to assess students Required to be read carefully and followed as written	Administrators, Coordinators, Teachers serving as test administrators
<u>Training</u> <u>PowerPoints</u>	Provides training on a variety of topics, including authentic classroom activities for each domain that explain how to rate students with the observable behaviors Designed as short PowerPoints that can be viewed in 10 to 15 minutes Are optional though highly recommended	Administrators, Coordinators, Teachers serving as test administrators



TEA

STAAR Alternate 2

Who takes STAAR Alternate 2?

Students with a significant cognitive disability

- exhibit significant intellectual and adaptive behavior deficits in their ability to plan, comprehend, and reason, and ALSO indicate adaptive behavior deficits that limit their ability to apply social and practical skills such as personal care, social problem-solving skills, dressing, eating, using money, and other functional skills across life domains;
- Are NOT identified based on English learner designation or solely on the basis of previous low academic achievement or the need for (specialized) accommodations; and
- require extensive, direct, individualized instruction, as well as a need for substantial supports that are neither temporary nor specific to a particular content area.







Special Education Students - 10

Students with Significant Cognitive Disability

1%

1 student out of 100 assessed with STAAR Alternate 2



Evidence must be provided indicating eligibility


1. The student has a significant cognitive disability according to the state definition.

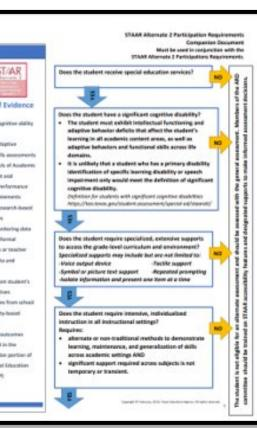
2. The student requires specialized, extensive supports to access grade-level curriculum and the student's environment. 3. The student requires intensive, individualized instruction in all instructional settings.

4. The student accesses and participates in the grade-level TEKS through pre-req skills. 5. The student's eligibility is NOT based on student's racial or economic background, English learner status, excessive or extended absences, location of service delivery, anticipated disruptive behavior or emotional distress, or any other such factors.



Participation Requirement Resources



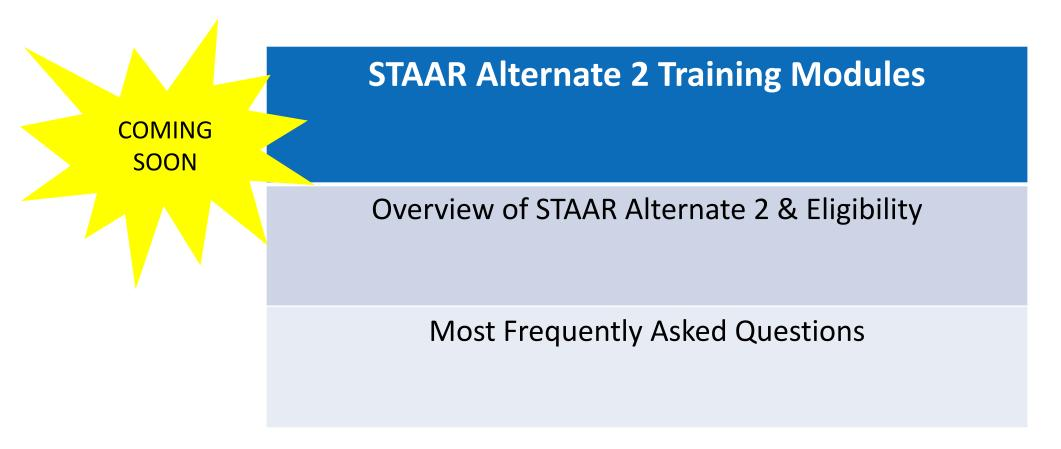


Participation Requirement doc

Participation Requirement Companion doc

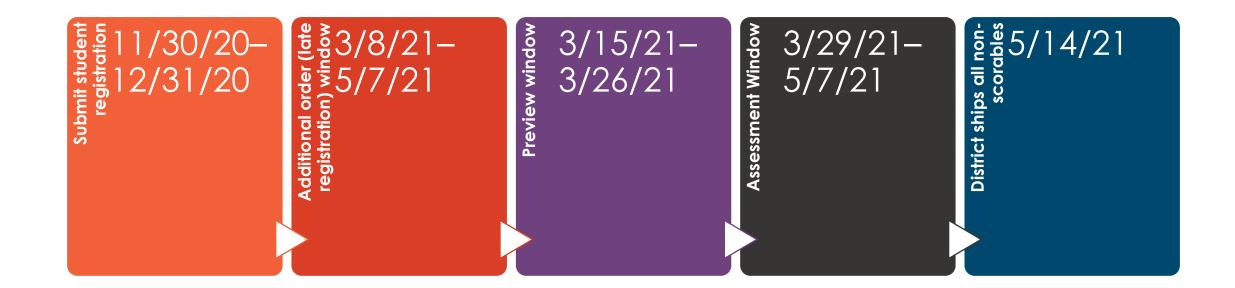


Participation Requirement Training





STAAR Alternate 2 Key Dates 2020-2021





What grades/subjects are tested with STAAR Alternate 2?

Grades 3-8

- Grade 3 Reading & Math
- Grade 4 Reading, Math & Writing
- Grade 5 Reading, Math, & Science
- Grade 6 Reading & Math
- Grade 7 Reading, Math & Writing
- Grade 8 Reading, Math, Science & Social Studies

End of course assessments

- For a high school student, the student is assessed in the course the student is enrolled in during the applicable school year.
- There are no retest opportunities for STAAR Alternate 2.
- English I, English II, Algebra I, U.S. History, Biology



Important Registration Information

Students who enroll on or after March 28, 2021 (first day of test window)

Students who transfer/move to a new district after the first day of the STAAR Alternate 2 testing window do not have to be tested. Students who transfer within the same district after the first day of the STAAR Alternate 2 testing window still must be tested by the district where the student is enrolled.



STAAR Alternate 2 Webpage Updates

- NEW Reading Language Arts TEKS
 - March 2020 NEW Vertical Alignment document -RLA
 - March 2020 NEW Curriculum Framework Grade 3-8 RLA
- TEKS Streamlining Social Studies & US History
 - NEW Vertical Alignment document Social **Studies**
 - NEW Curriculum Framework Social Studies 8
 - NEW Curriculum Framework US History




2020



Test Material Updates


- STAAR Alternate 2 Test Administrator Manual will be an online-only document and not contain any secure material.
- Test kit will contain Teacher Test Booklet (new name), Student Booklet, and Image Cards. Teacher Test Booklet will contain only secure test items.
- New covers for all booklets.





2021 Test Administration Updates

- Due to inability to field test items in 2020, those 4 field test items will be included in the 2021 administration in addition to this year's 4 items.
- All grades/subjects except for Writing 4 & 7 will have 28 test items versus previous year's 24 test items.
- Scoring Document:
 - Writing 4 & 7 will only use 24 of the 28 spaces





Test Administrator Training Reminders

Training Topics – Use Online Test Administrator Manual

- Preparation for Test Administration (Preview Window)
- Roles & Responsibilities
- Test Security
- Scheduling Test Administrations
- Testing with Accommodations
- Monitoring Test Administrations
- Returning Materials to District Coordinator
- TA Training completed by 3/12/21





Who should administer STAAR Alternate 2?

- Ideally, the student's teacher for the subject tested because of the high level of familiarity with the student
 - Accommodations must be prepared and delivered appropriately
 - So that student responses can be understood
- Paraprofessionals may serve as test administrators as long as they are supervised by a certified professional on the same campus throughout the test administration
 - Trained in preparation of test materials and test administration procedures
 - Oath signed
- See additional options for STAAR Alternate 2 Test Administrator in the District and Campus Coordinator Resources



Test Administrator Training Reminders

Preview Window

- Practice reading the script and following the presentation instructions before presenting the test stimulus in front of the student.
- Review the scoring instructions for the 3rd item in each cluster in order to plan the teacher assistance that will be used for each individual student.
- Review the student booklet and image cards to plan and prepare accommodations for students as needed.
- The Preview window is NOT a pre-teach window.
 - Any presentation of secure test items or secure test material/information to a student prior to the administration of the test is considered a serious irregularity and should be reported as such.



Test Administrator Training Reminders

Image Cards

- Students must be presented the test stimulus from the Student Booklet, with Image Cards as an optional support.
- Image Cards are an optional tool used to
 - Support text with images
 - Present answer choices one at a time
- A test administrator may use the same set of image cards for multiple students in the same grade level
 - Completely clean card
 - NO appearance whatsoever of accommodations applied (highlighting, texture applied, etc.)



Test Administrator Training Reminders

Testing Environment

- Prepare the testing environment
 - To minimize distractions
 - To maintain the confidentiality of test material and the responses of individual students.
- STAAR Alternate 2 is administered to each student in a one-to-one setting.
- Districts with cameras in self-contained classrooms may administer STAAR Alternate 2 in the room with a camera. The "camera in the classroom" rule does not allow for student removal from the camera view for state testing. In the case that a request is made to view the video, districts should implement locally developed procedures which communicate the penalties for breaching confidential test material.

TEA

Check for Understanding





ESSA 1% Waiver

- TEA's request to extend our waiver to assess more than 1% of assessed students was not approved.
- U.S.D.E. cited that Texas continues to assess more than 1% of our assessed students on an alternate assessment.
- TEA will request another waiver for the 2020-2021 school year.





ESSA 1% Waiver

TEA Division of Review and Support

- Monitoring language that matches ESSA 1% language
- Monitoring same subjects as ESSA
- Assurances information may be collected this fall from districts over 1% according to 2019 participation data



STAAR Alternate 2 Resources

Resource	Purpose	Audience
STAAR Alternate 2 Test Administrator Manual	Provides an overview of the STAAR Alternate 2 program and provides guidance regarding the entire administration of the assessment including scoring instructions.	Administrators, Coordinators, Teachers
STAAR Alternate 2 Educator Guide	Provides in-depth guidance regarding presentation of test stimulus, communicating the directions, and administering accommodations.	Administrators, Coordinators, Teachers
STAAR Alternate 2 Curriculum Framework documents	The STAAR Alternate 2 Curriculum Framework documents list the reporting categories, and TEKS for each grade/subject and EOC tested in STAAR. The Curriculum Framework documents the access points the Teacher Test state curriculum by which students who are assessed with STAAR Alternate 2 are tested.	Administrators, Coordinators, Teachers
Instructional Terms lists	The STAAR Alternate 2 Instructional Terms lists academic vocabulary that has been used over several years in the assessment. Lists are organized by subject and guide educators to know the type of academic language that has been and will be used on tests.	Coordinators, Teachers



Upcoming Events

- More specific guidance from U.S.D.E on this year's waiver request.
- TETN October 8, 8:30 11:30 STAAR Alternate 2 Updates
- STAAR Alternate 2 Training Modules December 2020





QUESTIONS





TEA

3. Test Security

Bolt & The Masked Macho

Test Security Section in DCCR

The <u>security section</u> includes the following pages

- Overview
 - Test security and confidentiality
 - Maintaining security of test materials
 - Training requirements
 - Technology use during assessments
- Testing irregularities
- Penalties for violating security and confidentiality of assessments
- Investigating and reporting testing irregularities
- Things to consider before, during, and after an administration
- Security forms



Serious Violations of Test Security

- Directly or indirectly assisting students with responses to test questions
- Tampering with student responses
- Falsifying holistic ratings or student responses
- Viewing secure test content before, during, or after an administration unless specifically authorized by TEA
- Discussing or disclosing secure test content or student responses
- Scoring student tests, either formally or informally
- Duplicating, recording, or electronically capturing confidential test content unless specifically authorized by TEA
- Responding to secure test questions
- Fraudulently exempting or preventing a student from participating in the administration of a required state assessment
- Receiving or providing unallowable assistance during calibration activities (e.g., taking notes or sharing answers)
- Encouraging or assisting an individual to engage in the conduct described in the items listed above or in any other serious violation of security and confidentiality
- Failing to report to an appropriate authority that an individual has engaged in or is suspected of engaging in conduct described in the items listed above or in any other serious violation of security and confidentiality
- Failing to implement sufficient procedures to prevent student cheating
- Failing to implement sufficient procedures to prevent alteration of test documents by anyone other than the student



Investigating Serious Testing Violations



Must notify TEA as soon as possible of any alleged or suspected serious violation.



- Requires a prompt investigation by the district.
 - All necessary evidence is gathered
 - Individuals involved are to be interviewed



- The district must submit to TEA
 - an online incident report,
 - a summary of the incident, and
 - typed, signed, and dated statement(s) from each individual involved.



Submitting an Online Incident Report Form

- To submit the <u>Online Incident Report form</u>, you will need to determine if it is procedural or serious.
 - If procedural, you will need to select one of the five procedural categories.
 - If serious, you will need to select tampering, assistance, or other.
- You need to include an investigative summary and plan of action.
- You must submit the required information and documentation within 10 days.

	ng irregularities are less severe, more common, and typically the result of minor deviations i res. Place the cursor over each irregularity type to see examples.					
□ Monitoring e	rror					
Accommodation error						
Eligibility err	Eligibility error					
Improper ac	□ Improper accounting for secure materials					
	dural irregularity is a procedural irregularity, select the box(es) that it best fits.					
If this incident i						
If this incident i	is a procedural irregularity, select the box(es) that it best fits.					
If this incident i Conduct that vi the cursor over	is a procedural irregularity, select the box(es) that it best fits. olates the security and confidentiality of a test is considered a serious testing violation. Place each irregularity type to see examples. • Altering student responses or falsifying holistic ratings or student responses.					



Summary of the Testing Incident

- Must include
 - At which campus the incident occurred
 - During which administration (i.e., month, year, program, grade level and subject area, course, or domain etc.)
 - A district determination of whether an incident occurred and who is at fault
 - Student outcomes (were tests invalidated)
 - Educator outcomes (e.g., re-assigned or suspended)



Statements from Educators Involved in Testing Incident

Obtain separate, typed, signed, and dated statements from all individuals who were involved in or may have information about the incident.



- Verify that each statement includes:
 - name, title, contact information, and role during testing;
 - how individual was responsible for or involved in incident;
 - description of incident from individual's perspective;
 - individual's signature; and
 - date the statement was signed.

Individuals implicated in a serious violation should be informed of the allegations being made and asked to respond directly to all accusations.



Statements from Students Involved in Testing Incident

- Obtain statements from any students who were involved in or may have information about the incident.
- Students' statements may be handwritten or recorded and transcribed.




- If the district records a student's statement, written consent from the student's parent must be obtained as required under the TEC, §26.009.
- Contact information for each student should be maintained at the local level in case TEA requests it.



Penalties for Serious Test Violations

- Referring to SBEC for potential sanctions (e.g., a restriction, reprimand, suspension, or revocation) with a minimum one-year suspension
- Class C misdemeanor
- Invalidating student test results
- Lowering accreditation status or accountability rating
- Charter sanction or revocation





Referrals to State Board of Educator Certification

- There is a minimum one-year suspension of an educator's license when he or she is accused of a serious testing violation and the case is referred to SBEC.
- Previously referred cases include:
 - I-year suspension for providing students direct and indirect assistance
 - 2-year suspension for reviewing students' test responses, identifying incorrect answers, directing students to rework test items, and providing clues
 - Revocation for helping students solve problems and using voice inflection and facial expressions during an oral administration



Check for Understanding





Procedural Testing Irregularities

- Procedural testing irregularities are less severe, more common, and typically the result of minor deviations from testing procedures. They include:
 - Monitoring errors
 - Accommodation errors
 - Eligibility errors
 - Improper accounting for secure materials
 - Other procedural irregularities



- They require the submission of an incident report and a plan of action.
- Many procedural irregularities, when identified in a timely manner, can be resolved with minimal impact to students.



Monitoring Errors

- A test administrator
 - Ieft room unmonitored during testing;
 - did not monitor students during break;
 - reinforced test-taking strategies;
 - did not properly prepare testing environment or device for testing;
 - did not use test administrator manual or read "SAY" directions;
 - did not complete required seating chart; or
 - did not give students correct amount of time to complete the test (i.e., too much, too little).

- A test administrator did not actively monitor students and did not
 - detect when student went back or went ahead to work on different test;
 - ensure that students worked independently;
 - prevent students from using cell phones to take pictures, post, or send messages;
 - verify that students recorded their responses and accepted blank answer documents; or
 - confirm that students submitted online tests.



Accommodation Errors

- A student was provided an unallowable accommodation.
- A student, not approved for an accommodation, was provided the accommodation.
- An allowable and approved accommodation was not provided to a student.
- An allowable and approved accommodation was not properly administered or applied.
- The district failed to get the required TEA approval for an accommodation.



Eligibility Errors

- A student was administered an incorrect test (e.g., wrong grade level, wrong language, wrong version).
- A specific test was administered on the incorrect day (e.g., administered a reading test on the math test day).
- An eligible student was not administered a test (e.g., EL whose parents had waived district ESL services was not administered the assessment).
- An ineligible student was incorrectly administered a test (e.g., a student who has completed only the first part of U.S. History was administered the STAAR EOC test).
- The district failed to properly account for all eligible testers.



Improper Accounting for Secure Materials

- A student was issued test materials (e.g., test booklet, answer document, or test ticket) belonging to another student.
- Testing personnel lost or misplaced test booklet(s), answer document(s), or other secure test materials.
- A test administrator did not return secure test materials following each day's administration.
- Secure test materials were left unattended or secure online assessments were left visible.
- Scorable materials were found after test materials had been returned to the testing contractor.
- Students' test results or test performance were improperly shared (i.e., FERPA violation).



Oaths of Test Security and Confidentiality

- The superintendent and district coordinator oaths are online forms with checkboxes.
- These oaths can be printed, and each part should be submitted online.
- For questions about returning the signed security oaths, or confirmation of receipt, contact the ETS Texas Assessment Support Center.



Two Part Test Security Oaths

For the Superintendent and Chief Administrative Officer:

- Part I is required to be submitted prior to the administration of the first state assessment for the school year.
- Part II is required to be submitted after all state testing has been completed for the school year.

For the District Testing Coordinator:

- Part I is required to be submitted after receiving training and before handling secure test materials.
- Part II is required to be submitted after all state testing has been completed for the school year, and all materials have been returned to the state testing contractors.



General Oath of Test Security

- The general oath should be completed by all other school personnel who participate in state-mandated testing or handle secure test materials.
- It is a fillable PDF that can be printed or saved electronically.



- It is required to be completed after receiving training and before handling secure test materials.
- A certified staff member must be identified who will be responsible for each noncertified participant.



Check for Understanding





QUESTIONS





4. ETS: Updates and Test Administration Procedures Overview






New LEP Indicator



- LEP-Indicator-Code 5 identifies students who have previously been identified as LEP/EL, has met reclassification criteria, and has completed four years of monitoring.
- Answer document will display bubble as E5.
- The 5 entered during registration will have an output of E for reporting.
 FOR SCHOOL USE ONLY



Speech-to-Text (STT)



- Beginning with the December 2020 administration, students who meet the STT eligibility criteria will be able to dictate their essay responses directly into the STAAR online testing platform.
 - Grades 4 and 7 writing, English I, English II, and English III
- New personal needs and preferences (PNP) accommodation code: S
 - Cannot be combined with refreshable braille (B)
- In early fall, a new mini practice test and tutorial will be available via the STAAR Online Testing Platform (SOTP).



Speech-to-Text (STT)

- Available for English and Spanish written compositions only
- The student eligible for the speechto-text can click on the Microphone icon to activate the speech-to-text functionality
- **NOTE:** When speech-to-text is enabled, all other text editing tools are unavailable


STAAR se	eech To Text	Mini Test	Questi	on 1 of 1			e 🔊	U Pause	? [→ Help Logout
🗙 Tools Gu	ideline Sticky Notes	Dictionary Writing Che	cklist Pencil						
						S Clea	r 🏳 Mar	k for Revie	··· 🗹 1
		MPOSITION: I/Expository		Ŷ	Listening				*
READ the	information in	n the box below.							
	ter how old w have fun.	e are, we can							Ш
THINK at school.	oout the fun th	nings you get to	do at						Ш
	. Tell what you	on you like being u like and explai				Cha	aracters: 0 of	1750	Ŧ
Be sure to	-								
1									
						Back	Review/E	ind 🏲	Next 🔪





Speech-to-Text (STT)

Demonstration







Locked Responses Feature

- Beginning with the fall 2020 administration, the STAAR Online Testing Platform will lock student responses at 11:59 p.m. (CT) the day the response was entered.
 - Students testing over multiple days will be able to view all items and passages but <u>will</u> <u>not</u> be able to edit responses completed on a previous day.
 - Students actively testing at 11:59 p.m. (CT) will not have their answers locked until the student logs out of the test or becomes inactive.

	Algebra I		2018 Practice EOC Algebra I		Questic	on 1 of 54		Zoom	Color	U Pause	? Help	Logou
Tools	Guideline	X Eliminator	Sticky Notes	ii\	Graphing Calcula	N tor Graph Paper	Pencil		0010	1 0000	Treip	Logo
							3	Clear	F Mar	k for Rev	view	2
Res	ponse tir	ne limit re	eached. You	u can no l	onger change	your answer.						
a resta ok use	aurant ja s 2 jars f	rs of tom rom 1 of	the boxes.	are stored	in boxes in th	ne pantry. Eac	h box contain	s 8 jars	of toma	ato sau	ce. A	
			elationship s in the pai		y, the total n	umber of jars	of tomato sau	ice rem	aining i	n the p	antry	,
y =	8 <i>x</i> + 6		Co.									
			63									
	100											
) y =	8 <i>x</i>											
• y =	8x										_	
	8x 8x - 2							-		-	-	
• y =												
© y =	8 <i>x</i> – 2											
c) y =	8 <i>x</i> – 2											
	8 <i>x</i> – 2											



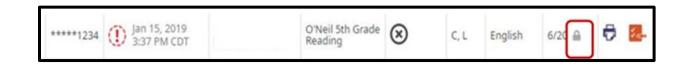


Locked Responses Feature



Identification of locked responses

STAR English I Reading/Writing	2018 Practice Test EOC English I All PNP		Zoom	Color I	(I) Pause	? Help	[→ Logout
Review/End	Select the column	headings to sort	your responses.				
On this screen you can see which questions you have answered, which questions you have not answered,	↓ Question	Marked (0)	Status (50 Unar	nswered)		
and which questions you have marked for review. To return to a	1	â	Answered				
question, you can select that guestion number or Return to Test.	2	a	Answered				_
	3	•	Answered				
When you are finished, you need to submit and end your test. You will not	4	•	Answered				
be able to return to the test after submitting and ending your test.	5		Not Answered				
Select the End Test button to submit	<u>6</u>	•	Answered				
and end your test.	Z		Not Answered				
	<u>8</u>		Not Answered				
	9		Not Answered				
	୍ ପ୍ ହୁ ଛୁ	¢ Ç	← Return to	Test	End	l Test	→







On-Demand Data Files



- A new on-demand feature to generate data files (.CSV) will be available in the STAAR Assessment Management System for the spring and summer 2021 administrations.
 - The availability dates for online and paper test takers is noted on the Calendar of Events.
- Districts should allow at least eight hours from the time students complete testing to request a data file.



On-Demand Data Files



- The on-demand data file is in the same format as the 2020–2021 district data file with limited fields populated (i.e., student demographics, scale scores, and performance level).
 - The fields will be noted in the 2021 STAAR End-of-Course Reporting Student Data File Format and the 2021 STAAR Grades 3–8 Reporting Student Data File Format.
- Distribution of the new on-demand data file to campuses is at district discretion.
- There will be procedural changes for requests to reopen and reset online tests after the test scores are available.
- Additional information will be shared during the Spring 2021 webinars.



Standard Reports



- All standard reports will be available on the date published on the Calendar of Events.
- Beginning in spring 2021, districts must opt-in to receive printed copies of STAAR Report Cards.
 - Dates for the opt-in process will be noted on the 2020–2021 Standard and Additional Reports PDF.

Crders	Home / Orders / Additional Reports		
	Additional Reports		
Q View & Track	Reporting Admin District Initial Order Deadline		
Initial Orders	2020 STAAR EOC AUSTIN ISD		
Additional Materials	Orders for additional reports submitted by the initial order deadline arrive processing fees.	with the district's standard reports. Orders placed after t	he deadline are processed on the 1st and 3rd Friday of each month and will
Opt Out of Paper	NOTE: Orders placed for complete files after the initial order deadline will only the reports that have been updated since the last order received.	contain all student reports, including any updated reports	since the last order received (initial or additional). Updates only orders inc
Additional Reports	For more information and detailed instructions see Section 8.5.2 Ordering	Additional Reports After the Deadline.	
Late Precode	To place an order, select the quantities for each report, enter a valid purch	ase order number, and then choose the Save button to su	ibmit your order.
~	Additional orders may be cancelled or edited prior to processing by return	ing to the additional reports order page, entering in the a	dministration for which the order was placed and changing the values.
C Rescore Requests	See Section 8.1 View and Track Orders of the Assessment Management Sy	stem User's Guide for more information on viewing and tr	acking additional report orders.
C Other Rescores	Select Quantities		
Other Rescores	Select Quantities Service	Default Copies	Additional Copies
		Default Copies	Additional Copies
ADPL ADPL Scans	Service	Default Copies	Additional Copies
ADPL	Service	Default Copies 1	Additional Copies
ADPL ADPL Scans	Service Confidential Student Label	Ť	0 V



Standard Reports



- No Change: Districts will continue to receive printed Confidential Student Labels unless they opt-out.
- Results on standard reports may vary due to exception cases in the final reconciliation process.
 - Score Codes
 - Multiple tests taken by the same student for the same subject
 - Students who took test reported on the same STAAR Report Card at two different districts



- OOD/OOS Test Site registration must be completed in the Assessment Management System.
 - Structure > Organizations > Create Volunteer Test Site

* Assessment Management	Students + Online Testing + Orders + Report	rts + Structure + Admin +				≜ ? ⊕
Crganizations	Home / Organizations / Volunteer Test Site Volunteer Test Sites	Organizations + View & Edit Users + Volunteer Test Sites				
			e locations (campuses) outside of their home districts.			
Uolunteer Test Sites			ous OOD/OOS test site registrations do not carry over to subsequer	t administrations. Districts must register OOD/OOS test sites	s separately for the December EOC, April/May EOC, June EOC, and June 58	18 administrations.
Create Volunteer Site	Follow these steps to edit volunteer test sites. 1. In the results list, click the <i>Edit Volunteer Te</i>	list of existing volunteer test sites appears. the list. di press the Enterkey to narrow results. SV button to download a CSV file listing all registered : est Site icon in the "Actions" column to the right of t		for assistance.		* Danctes requires field.
						Download Directory CSV Create Volunteer Test Site
	# Campus/Site Name	•	Address	Contact Number	Registered OOS/OOD Students	Actions
	H 4 0 > H 20 Y					No items to display
-						

See <u>Section 4.2 Volunteer Test Sites</u> of the STAAR Assessment Management System User's Guide for more information and detailed instructions.





Structure > Organizations > Create Volunteer Test Site

- Select "Exclude from Directory" if the test site should not appear on the published on the publicly available OOD/OOS Test Site Directory.
 - OOD/OOS students will not be able to select the excluded campus when registering via the external form.
- OOD/OOS test sites that are "excluded" will still be available to be selected as a testing campus within the Assessment Management System.

Exclude From Directory List





- Districts may register multiple campuses using one form submission
 - Same test dates and start times will be applied will be applied to all campuses included in the form submission
- Districts may return to view and edit registered sites start times and campus contact information at any time prior to the close of the test site registration window.
 - Structure > Organizations > Volunteer Test Site
- Districts needing to overwrite a campus name, edit the testing date or delete registered site must contact the Texas Assessment Support center for assistance.





 Districts can view OOD/OOS students who are registered to test at a campus in their district.

Assessment Management	Students + Onl	ine Testing + Orders + Reports + Structure + Ad	min +					≜?⇔				
Organizations	Test Administra	ition *					* Denot	es required field.				
Q View & Edit	2019 DEC STA	VAR EOC	•									
H Volunteer Test Sites					Dov	vnload Directory CS	SV Create Volun	teer Test Site				
🖌 Create Volunteer Site	#	Campus/Site Name	Address	Contact Number	Register OOS/OO	d D Students	Actions					
	1	ABILENE H S [221901001]	2800 N 6TH ST ABILENE, TEXAS 79603	325-677-1731	9		1	*				
	2	AKINS H S [227901017]	10701 S 1ST ST AUSTIN, TEXAS 78748	512-841-9900	o		1					
	3	ALDINE H S [101902001]	11101 AIRLINE DR HOUSTON, TEXAS 77037	281-448-5231	Assessment Management		sting + Orders + Reports + ns / Volunteer Test Site	Structure + Admin +				2 ? G
	4	ALEDO H 5 [184907001]	1000 BAILEY RANCH RD ALEDO, Texas 76008	817-441-8711	Q View & Edit	View & Edit	Students				Back To Voluntee	T-4 514
	5	ALLEN H S [043901001]	300 RIVERCREST BLVD ALLEN, TEXAS 75002	972-727-0400	Volunteer Test Sites	Registered OOD/	OOS Students Results for Sele	cted Campus			Back to voluntee	ir fest sites
	6	ALPHA [170906012]	919 CLOYD STREET MAGNOLIA, TEXAS 77355	281-252-2265	Create volunteer site	*	First Name	Last Name	PEIMS ID	Grade	Actions	>
						1	005	STUDENT	*****0001	14	1	*
						2	VALERIE	MCCORD	*****0001	14	1	
						3	VALERIE	MCCORD	*****0002	14	1	-
							> > 20 ×				1	- 3 of 3 items



Check for Understanding

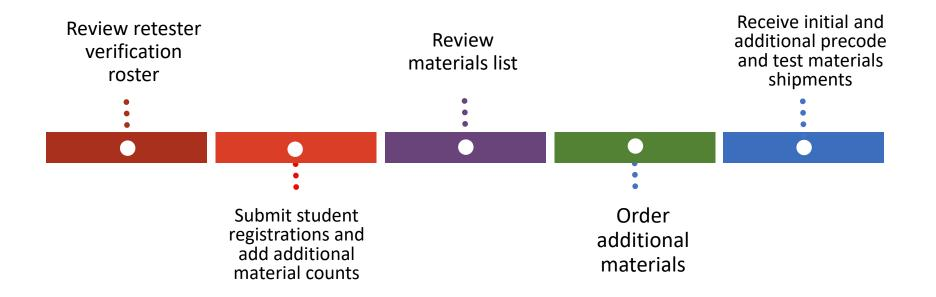






ETS Technology 101





Calendar of Events

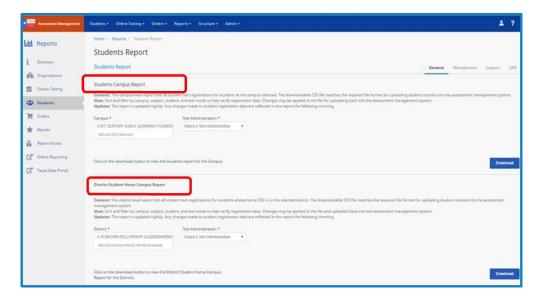
Texas Student Assessment Program CALENDAR OF EVENTS 2020–2021

Events					Test A	dministration/G	rade Level				7
	December STAAR End-of-Course (Algebra I, English I, English II, Biology, and U.S. History)	Spring TELPAS Grades K–12	Spring TELPAS Alternate Grades 2–12	April STAAR Grades 4&7 Writing	April STAAR End-of-Course (English I and English II)	April STAAR Alternate 2 Grades 3–8 & End-of-Course (Algebra I, English I, English II, Biology, and U.S. History)	May STAAR End-of-Course (Algebra I, Biology, and U.S. History)	Optional May STAAR End-of-Course (Algebra II and English III)	May STAAR Grades 3–8	May STAAR Grades 5&8 Mathematics and Reading	June STAAR End-of-Course (Algebra I, English I, English II, Biology, and U.S. History)
Training for ESCs	8/28	8/28	8/28	8/28	8/28	8/28	8/28	8/28	8/28	8/28	8/28
Registration file layout posted	8/10	8/10	8/10	8/10	8/10	8/10	8/10	8/10	8/10	8/10	8/10
Districts submit OOS/OOD test sites in Assessment Management System	8/3-9/4	_	_	_	11/2-12/18	—	11/2-12/18	—	—	_	3/29-5/14
Districts submit counts for test administrator manuals	—	10/19-11/6	10/19-11/6	_	—	—	_	_	—	_	—
Districts select registration option (PEIMS data or district supplied). Default is PEIMS for STAAR 3–8 and same option as last year for TELPAS.	—	11/9–12/11		1/29	—	_	_	_	3/1	2/5	_
Retester verification roster available	8/10	—	—	—	1/15	—	1/15	—	—	—	6/7
Districts submit registrations for STAAR and STAAR Alternate 2 paper materials	9/14-10/2	—	—	1/15–2/5	1/15-2/5	11/30–12/31	1/15–3/5	1/15–3/5	1/15-3/12	1/15-2/12	5/28-6/2
Districts submit registrations for STAAR online testing and STAAR Alternate 2 (late registrations), TELPAS, and TELPAS Alternate testing	9/14–12/18	1/11-4/2 1/11-4/9 (G2-12 Peading)	1/11–4/9	1/15–5/7	1/15–5/7	3/8–5/7	1/15–6/4	1/15–5/14 (English III) 1/15–6/11 (Algebra II)	1/15–6/11	1/15–6/11	5/28–7/2
Register OOS/OOD examinees	9/14-10/2	_	_	_	1/15-2/5		1/15-3/5	_	_	_	5/28-6/2
Materials list available	By 10/26	_	—	By 2/22	By 2/22	By 2/8	By 3/22	By 3/29	By 3/29	By 3/29	By 6/3
Districts receive test administrator manuals	11/16-11/20	1/4–1/8	1/4–1/8	11/16-11/20	11/16-11/20	—	11/16-11/20	11/16-11/20	11/16-11/20	11/16-11/20	11/16-11/20
District coordinator training sessions*	By 11/6	By 1/22 ±	Ry 1/22 +	Ry 1/22 +	By 1/22 ±	Rv 1/22 +	Ry 1/22 +	By 1/22 †	By 1/22 +	By 1/22 +	Ry 1/22 +
Districts receive shipment of test materials	11/16-11/20	—	_	3/15-3/19	3/15-3/19	3/1-3/5	4/12-4/16	4/19-4/23	4/19-4/23	4/19-4/23	6/7-6/11
Districts receive precoded materials	By 11/20	—	—	By 3/26	By 3/26	—	By 4/23	By 4/30	By 4/30	By 4/30	By 6/11
Districts order additional materials	11/9-12/1	—	—	3/8-3/30	3/8-3/30	3/8-4/30	4/5-4/27	4/12-5/4	4/12-5/4	4/12-5/4	6/3-6/15
Campus coordinator training sessions	By 11/20*	By 2/5	By 2/5	By 3/26	By 3/26	By 2/26	By 4/21	By 4/28	By 4/28	By 4/28	By 6/4
Test administrator training sessions	By 12/4	By 2/19	By 2/19	By 4/2	By 4/2	Bv 3/12	Bv 4/23	By 5/7	By 5/7	By 5/7	Bv 6/18

230

Review Retester Verification Roster

- Review retester registrations and update by the close of the paper materials window.
 - All EOC administrations
 - "Retester verification roster available"
 - Reports > Students
 - District Student Home Campus Report
 - Students Campus Report



Refer to section <u>6.2.1 Retest Administrations</u> for additional information.



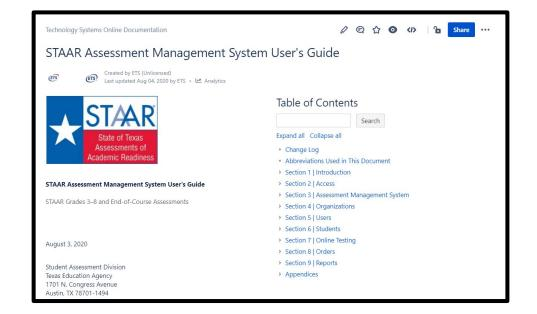
Review Retester Verification Roster

- All retesters are registered with the same demographic information (e.g., grade level) as when they last tested.
 - Districts should review retester registrations and update as needed.
 - EOC retesters are registered to take only the test(s) that they did not previously pass.
 - Tests are presented in the same testing mode as the last administration.
 - Exception: The braille indicator is not rolled over from previous administrations and must be added to the student's profile prior to the close of the paper registration window.



Submit Student Registrations

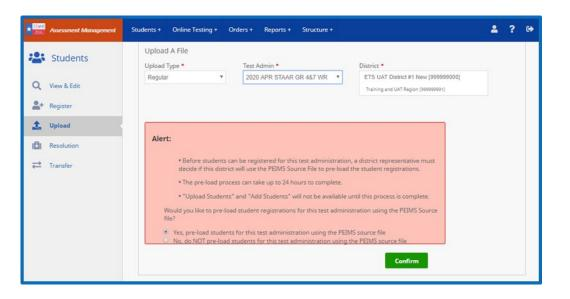
- Student registrations for must be uploaded or entered manually into the UI.
 - Students > Register (Section 6.2)
 - Students > Upload (Section 6.3)
- Each student registration creates a student profile.
 - Student profile consists of three parts:
 - Demographic profile
 - Test information
 - Student scores (available after scoring)





Submit Student Registrations – Grades 3–8

PEIMS Source File vs. Local Data



- Must first make a selection prior to registering any students in grades 3-8 primary administrations ONLY
- Once the decision to use or not use the PEIMS Source File is made for a test administration, it cannot be reversed.
- Districts should verify, add and edit student registrations and testing information after the PEIMS upload completes.
- Choosing the PEIMS option defaults student registrations to paper.



Submit Student Registrations (Students > Register)

Adding a New Registration via the User Interface (UI)

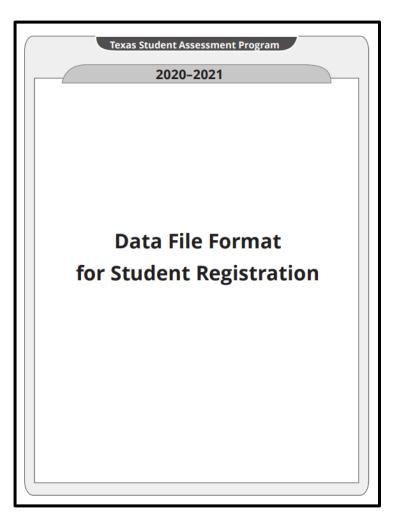
- Pulls in existing registration information if student is registered with a different CDC for the current administration
- If no current registration exists and student has a testing history student information and demographic information is pulled from history of when last tested
- Verify student demographics and test information update as necessary



Submit Student Registrations (Students > Register)

			Assessment Management	Students + Online Testing +	Orders +	Reports + Structure + Adr	nin +		
			Students	Step 2: Add Test(s)					
			Q View & Edit	Test Administration 05		Home Campus ETS UAT District 1 MS 5 [9999995:	Home District 52] ETS UAT District #1	I New [999999000]	
			Let Register	Subject *	Testing Grade	Test Info			
			Student Directory	U.S. History 🔻	EOC		Version	STAAR	
			(C) Resolution				Mode *	Paper	*
t Management Students + Online Test	ng + Orders + Reports + Structure + Admi	1612	→ Transfer			1 ? G	Registration Type *	Regular	*
Step 1: Profile	ng • onders • hepons • scholaure • Auna						Testing Campus * (Test times are local)	Ewing - ETS UAT District 1 EL 6[999999001]	y
Student Information	n TSDS Student UID First Name *	Middle Initial Last Name * Local Student ID	Date of Birth * Sex * Grad 02/03/2010 🔯 💥 F 🔻 11				Paper Group TX Unique Staff ID	NO GROUP NAME GIVEN	
							Language	English	¥.
Campus Informatio	n Home District						Braille Indicator	No Braille	٣
ETS UAT District 1 MS	[999999552] ¥ ETS UAT Discrict #1 New [99995	[0000]					Materials	Large Print (X) Oral Administration (Y)	
Demographics									Add Ano
Title L Part A - Select Option		Billingual Program - Select Option -	LEP indicator - Select Option	*					
ESL Program		Special Ed	Gifted At Risk	Career & Tech Ed					Back
- Select Option - Economic Disadvantage		- Select Option	- Select Option - Select Option	- Select Option					
- Select Option -	*	Select Option Y							
Ethnicity									
💷 Hispanic/Latino.	Black or African American								
	laskan Native Rawalian or Other	Pacific Islander							
American Indian) Adian	C White								





- The <u>2020–2021 Student Data File Format for</u> <u>Student Registration</u> lists the file specifications for uploading student registrations (bulk).
- Uses:
 - Update existing registrations
 - Create new registrations
- NOTE: A student's registration may not be updated via file upload once an online test has started.



Update existing registrations (Students > View/Edit)

- Search for existing registrations
- Click on edit icon i to enter student registration profile

Assessment Management	Students + Online Testing	g + Orders + Reports + Structure +		≗ ? ⊕				
Students	Search for Students	S						
	Test Administration *							
Q View & Edit	Select	¥						
+ Register	First Name	Last Name	PEIMS ID	We found 85 entries matching your search criteria.			DOWNLOAD SEARCH RESULTS	Results Per Page 20 🔻
				# Name 🔻	PEIMS ID	Campus	Grade	Actions
L Upload	Grade Or	ganization		1 CHROME ASL-R, ALG-ONE	*****0036	ETS UAT District 1 HS 4 (999999441)	10	/ 🗇
Resolution		Type in 3 characters to see results		2 CHROME ASL-R, ALG-ONE	*****3020	ETS UAT District 1 HS 4 (999999441)	10	/ 🛍
Transfer				3 CHROME ASL-R, BIOLOGY	4001	ETS UAT District 1 H5 4 (999999441)	10	/ 🛍
				4 CHROME ASL-R, ENG ONE	*****1017	ETS UAT District 1 HS 4 (999999441)	10	/ 🛍
				5 CHROME ASL-R, ENG TWO	0017	ETS UAT District 1 HS 4 (999999441)	10	/ 🛍
				6 CHROME E, ENG ONE	*****0030	ETS UAT District 1 HS 4 (999999441)	10	/ 🛍
				7 CHROME E, ENG TWO	0031	ETS UAT District 1 HS 4 (999999441)	11	/ 🛍
				8 CHROMENONE, ALG-ONE	*****0379	ETS UAT District 1 H5 4 (999999441)	10	/ 🛍
				9 CHROMENONE, ENG TWO	•••••0432	ETS UAT District 1 HS 4 (999999441)	11	/ 🛍
				10 CHROME R, ALG-ONE	*****0380	ETS UAT District 1 H5 4 (999999441)	10	/ 🛍
				11 CHROME R, BIOLOGY	*****4002	ETS UAT District 1 H5 4 (999999441)	10	/ 🗊



2:	Students	Up	pload A File							
		Up	oload Type *	Test Admin		District *				
Q	View & Edit	R	legular	▼ 2019 DEC S	TAAR EOC		F1 New [999999000]			
2 +	Register					Training and UAT Ro	gion [9999999991]			
£	Upload									
181	Resolution		🛃 Download	Spreadsheet Template	Sele	ct Upload: Choose File No file d	hosen		Uple	oad
₽	Transfer	There				e errors or conflicts, click on the nu				Conflicts
1	Transfer	There #	e are currently Date 🔺	Filename	Status 🚺	Test Administration	User ID	Uploads	Errors	>
11	Transfer	There #	e are currently Date 🔺		Status 🚺					Conflicts
1	Transfer	There # 1	Date Aug 20, 2019	Filename	Status ()	Test Administration	User ID	Uploads	Errors	>
=	Transfer	There # 1 2	e are currently Date A Aug 20, 2019 Aug 20, 2019	Filename StudentSearch_+_2019-08-20T.	Status)	Test Administration 2019-20 INT 3-8 Fall (Op1 MA)	User ID RGross003	Uploads 2/2	Errors 0	•
1	Transfer	There # 1 2 3	e are currently Date A Aug 20, 2019 Aug 20, 2019 Aug 09, 2019	Filename StudentSearch2019-08-20T. StudentSearch2019-08-20T.	Status)	Test Administration 2019-20 INT 3-8 Fall (Op1 MA) 2019-20 INT 3-8 Fall (Op1 MA)	User ID RGross003 RGross003	Uploads 2/2 1/17	Errors 0 17 0	0

All records successfully uploaded
 Some but not all records successfully uploaded
 No records successfully uploaded

 Most efficient way to register students for the selected administration

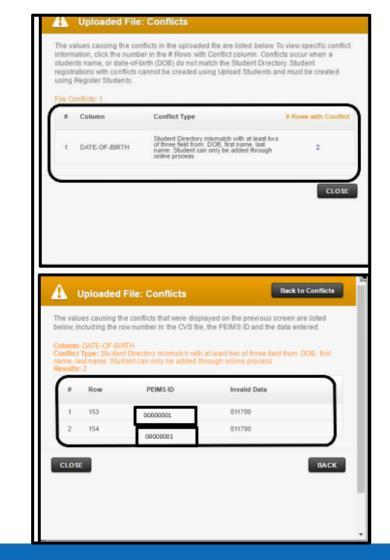
May be used to update existing registrations or add new ones

Review and correct records that return errors or conflicts before the close of the materials window



Conflicts occur when there is a mismatch between uploaded student data and Student Directory information.

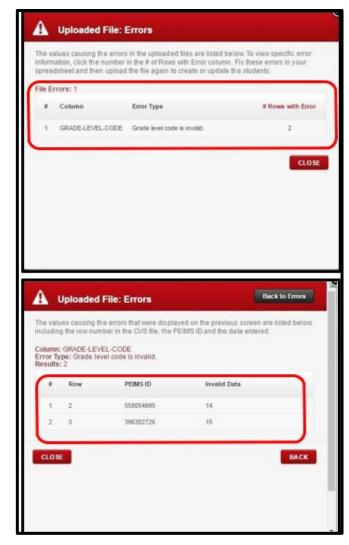
- Uploaded File: Conflicts
 - Indicates the column(s) containing a conflict
 - Indicates the conflict type
 - Indicates the number of rows (records) containing a conflict
- Further drilldown reveals:
 - Row # with conflict
 - Associated PEIMS ID
 - Invalid data entry





Errors occur when data entered does not conform to data file specifications.

- Uploaded File: Errors
 - Indicates the column(s) containing errors
 - Indicates the error type
 - Indicates the number of rows (records) with an error
- Further drilldown reveals:
 - Row # with error
 - Associated PEIMS ID
 - Invalid data entry





The most common errors that occur when registering students via upload are:

- NO MATCHING STUDENT FOUND uploaded PEIMS, DOB, or First/Last Name does not match student's directory record
 - Error Message: No matching student found.
 - Verify that the student's name, DOB and PEIMS match the student's permanent record
 - Use student's full name no nicknames or shortened names (i.e. Joshua not Josh)

• TEST VERSION CODE- PNP values are not supported for the selected test

- Error message: PNP value is not valid.
 - Not all PNPs are not available for all tests.
 - Review the Data File For Student Registration document for the list of valid PNPs and test titles



TEST LANGUAGE – the language entered (Spanish) is not combinable with the student's grade level

- Error Message: Test Language is not valid.
 - Enter "E" (English) or "S" (Spanish) applies to students in grades 3–5 ONLY
 - Default language: English
- ACTION-INDICATOR student is registered to test at a campus other than the one indicated on the upload file
 - Error Message: Student cannot be transferred without correct Action Indicator
 - Use "D" (delete) to unregister students and use "M" (move) the student's registration
 - A value of "M" transfers the student to the home campus (BH) identified on the upload file
 - Cannot be used to transfer students to other districts



Submit Student Registrations – EOC

When registering students for EOC, pay particular attention to column AO:

- Test Format EOC (AO) registration defaults to online if no value is entered (blank).
 - Does not result in an error or conflict if left blank
 - Districts must enter "P" for all students testing on paper

NOTE: Districts will **not** receive precodes or test materials for any student whose corresponding cell (AO) is left blank.



Submit Student Registrations – Grades 3–8

- The subject-specific Test Format fields (columns AJ–AN) should be used to indicate if a student is testing online (O) or on paper (P).
- If no format is indicated, and there are no PNP settings, the system will default testers to paper.
- If no format is indicated and the student has PNP settings for the specified subject, the system will default to online testing.



Test Material Orders

- "Districts submit registrations for STAAR and STAAR Alternate 2 paper materials"
- Student test material needs are entered in two ways:
 - On the district's upload file
 - Colum AW: EOC (large print, oral administration)
 - Columns BD–BG: grades 3–8 (large print, oral administration)
 - Columns BQ–BT: grades 3–5 (Test language: Spanish/English)
 - In the student's profile "tests" tab

Language	English	<
Braille Indicator	No Braille	~
Materials	Large Print (X) Oral Administration (Y)	



Test Material Orders

Orders > Initial Orders

 Used to verify registration-based test booklet counts by campus and input additional test booklet quantities needed by type (oral administration, large print, Spanish)

Assessment Managemen	f Students + Online Testi	ng + Orders + Repo	rts + Structure +				a ? (
Grders	District		Campus *	Test Administrat	ion *	* Denot	es required field
	ETS OT District #2 [999	998000]	ETS OT District 2 HS [999998001]	* 2020 DEC STAA	AR EOC 💌		
Q View & Track							
Initial Orders	Alert: Initial Orde	er window will close on Se	p 30, 2020 11:59 PM CDT.				
Additional Materials						D	ownload CSV
Dpt Out of Paper							
Additional Reports	Subject	Count Type	STAAR Large Print	STAAR Online	STAAR Oral Admin	STAAR Paper	
Late Precodes	Algebra I	Registered	0		0	88	-
C Rescore Requests	-	Additional	5		10	-	
ADPL ADPL	-	Total	5		10	88	
ADPL Scans	Biology	Registered	0		0	56	
	-	Additional	0		0	-	
	-	Total	0		٥	56	
	English I	Registered	15	47	16	38	

NOTE: The Test Mode/Materials Count Report (*Reports > Orders*) may also be used to verify the number of test booklets by campus (does not include 10% overage).



Materials List

Reports > Orders > Initial Order Quantity Report

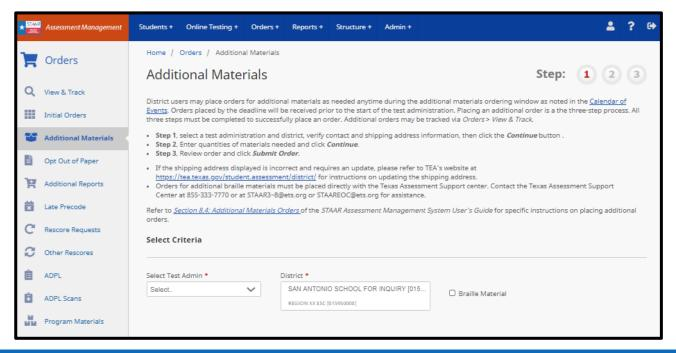
- Materials lists are available in the Assessment Management System by the "Materials list available" date on the CoE.
- Indicates the initial quantity of materials districts will receive for the selected administration, listed by campus.
- Counts identified at the district level are the district overage and is equal to 10 percent of the total count of campus materials included in the initial shipment.

★ <mark>STAAR</mark>	Assessment Manageme	T Students + Online Testing + Orders + Reports + Structure + Admin + 🙎 ? 🕩
	Reports	Home / Reports / Orders Report
i	Directory	Orders Report Select the type of report you wish to download. Depending on the browser, the report will either open automatically or will appear as
ıAı	Organizations	a downloaded file to view. Orders Report Types General Management Support
~	Online Testing	Test Mode/Material Counts Report
~	Students	Initial orders of test booklets will be based on paper registrations indicated in the Assessment Management System at the close of the paper materials registration window.
н *	Orders	Contents: This report identifies the number of test booklets by subject/type that will be placed with the district's initial order based on paper test registrations. Quantities in the report are actual quantities, not bundles or packages, and do not reflect the 10% overage that will be included in a district's initial material order. The report may be run at the district or campus level and is updated
6	Report Access	nightly. Uses: Use this report to identify the number of test booklets that will be placed with the district's initial order.
ď	Online Reporting	Test Administration * Organization * Select a Test Administration V Type in 3 characters to see results
ď	Texas Data Portal	
		Download
		Initial Order Quantity Report
		Contents: This district level report lists the quantity of testing materials a district is scheduled to receive with their initial materials order. The report identifies the quantity of materials by campus and district overage. Quantities in the report are actual quantities, not bundles or packages, unless otherwise noted. Uses: Use this report to verify initial materials order shipments and to help identify additional material needs prior to an administration. Updates: The report is made available per the dates indicated in the <u>Calendar of Events</u> (Materials Lists Available) and corresponds to the opening of the additional materials order whow.
		to the opening of the auditational index is a to do without. NOTE: Initial materials orders are determined by paper based registrations from previous administrations. Refer to <u>Section 8.2 Initial</u> <u>Materials Orders</u> of the STAAR Assessment Management System User's Guide for more information.
		Test Administration * District * District * Select a Test Administration Y SAN ANTONIO SCHOOL FOR INQUIRY (015
		Select a Test Administration V SAN ANTONIO SCHOOL FOR INQUIRY [015 REGION XX ESC [01595000]
	«	
		Download



Order Additional Materials

- Coordinators may place an additional order via the Assessment Management System by the close of the "districts order additional materials" date noted in the Calendar of Events.
 - Orders > Additional Materials





Returning Test Materials

- Scorable and nonscorable materials must be returned to ETS by the "Districts ship all scorable materials and verify ADPL, and the "districts ship all nonscorable materials" dates listed on the Calendar of Events.
 - Scorable materials include completed, voided, and unused precoded answer documents
 - Nonscorable materials include used and unused test booklets, unused blank answer documents, and braille and large-print materials (if applicable).
- NOTE: scorable materials must be returned correctly by the dates listed on the CoE to ensure that student scores are reported on-time.



The Answer Document Packing List (ADPL)

Orders > ADPL

- The Answer Document Packing List (ADPL) is used to allow coordinators to enter and submit counts of answer documents being returned to ETS for scoring. Campus ADPL counts should match the total quantities recorded on the Campus and Group ID sheets.
 - District users can view, update, submit, and verify information for all campuses in the district
 - Campus testing coordinators can view, update and submit counts for only the campus to which they have access.
- Voided answer documents or counts of students that tested online should not be included in the ADPL counts.



The Answer Document Packing List (ADPL)

 Users should add an alternate home campus for additional answer documents that are being returned under a different campus header for students who tested with them but belong to a different home CDC (OOD/OOS).

District Campus ETS UAT District #1 New [888888000] ETS UAT District 1 EL [888888101]			Test Administration 2020 DEC STAAR EOC							Download Counts CS	v
Alert: The ADPL Entry Window is open from Dec 8, 2020 12:00 AM CST to Dec 14, 2020 11:59 PM CST.											
Edit Counts for ETS UAT District 1 EL [888888101]											
Testing Campus	Home Campus	ADPL Status 🕕	EOC (A1)	EOC (BI)	EOC (E1)	EOC (E2)	EOC (US)	Last Updated By	Verification Status ()	Actions	
ETS UAT District 1 EL [888888101]	ETS UAT District 1 EL [888888101]	0						- Not Verified			*
H 1 ▶ 20 T											



Score Reporting

Due to the online testing extension, there are several changes to the way in which student results are reported.

- Starting with the April 2021 STAAR administration, districts will have access to new on-demand data files with individual student results in the STAAR Assessment Management System.
 - "On demand data file available in Assessment Management System (online)"
 - "On demand data file available in Assessment Management System (paper)"
- This cumulative weekly report will include student results for submitted tests (online/paper) and will include limited information (i.e., student demographics, scale scores, and performance levels).



Score Reporting Considerations for Online Testing

- Normal online score code default rules will be applied at the close of the testing window.
 - Submitted defaults to scored
 - Alerts defaults to scored
 - Ready to test defaults to void
- Students with submitted tests are included in the on-demand data file.
- Students whose tests are in ready to test or alert status that have a score code of (A, O, S) set in test attributes are also included in this report.
 - Score codes may be edited at any time during the five or two week testing windows.



Check for Understanding





QUESTIONS





TEA

5. Pearson: Updates and Test Administration Procedures Overview

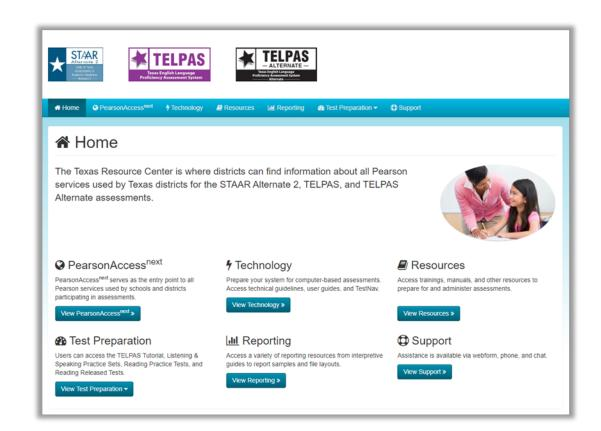




Pearson Updates

New Texas Resource Center

- https://tx.mypearsonsupport.com/
- Resources previously posted on Avocet and Pearson Access^{next}
 Support > Documentation have been removed. All new resources are now available on this site.
- Links to manuals, tutorials, training materials, etc.





TestNav 8.15 Update

- August 11, 2020
- New 2020–2021 Requirements
- Microsoft officially ended extended support (including security updates) for Windows 7 in January 2020. TestNav can still operate on Windows 7; however, technical support cannot be offered. It is also possible that access will be denied should any major vulnerabilities be found with Windows 7 in the future. It is recommended that all window devices used for testing be updated to Windows 10 prior to testing for the 2020–2021 year.



Run Network Check

- 1. From the TestNav Sign In page, select **App Check** from the User dropdown menu.
- 2. Select the *Run Network Check* button.
- 3. Enter number of student testing devices and select the *Start Diagnostics Test* button.

App Check Sign in to TestNav	Enter a configuration identifier or click "Run App Check" to run the default app check.	
Choose a different customer		rk Check
		ate a school or test center's capacity to cond
		of computers
	Start	t Diagnostics Test

Run Network Check

- 4. View results:
 - Passed Proctor Cache is **not** recommended.
 - Warning Proctor Cache is recommended.

Network Diagnostics	S		
Download Speed Test		Network Diagnostics	
		Download Speed Test	5.51 Mbps
Test Results Pass) your system, you should be able to test at this loca		
Proctor Cache is not rec		Test Results Warning Given the current load on your system, you cannot successfully test at this location.	
		Proctor Cache is recommended	



Printed Report Cards

- Printed report cards will now be shipped only if the DTC opts in to receive them.
- Labels will continue to be printed and shipped unless the district opts-out of receiving them.

Steps:

- **1**. Go to Setup > Organizations.
- 2. Search for and select your district.
- 3. From the Tasks dropdown, select *Manage Participation*, then *Start*.

New selection:

Opt-In for Printed Report Cards (check this if your district prefers to receive printed Report Cards)

Generate Test Tickets for Multiple Sessions

- 1. Testing > Sessions
- 2. Search for and select session(s).
- 3. From the task dropdown, select **Generate Test Tickets**.
- 4. Click Start.
- 5. Select the session(s).
- 6. Click the **Generate Test Tickets** button.

Tas	ks for Sessions		O Ad	d Task 🛛 < Previou	s Task Next Task > Exit Task	
G	enerate Test Tickets					
G	enerate Test Tickets				Generate Test Tickets Res	
	Current selections include 29 test tickets for 25 sessions. For performance reasons, this feature is limited to a selection of 4000 or fewer students.					
	Session Name	Test	Session Status	# Students	Organization	
	O ABIGAIL 3	Reading Grade 11 Spr 20	Not Prepared	10	AOC H S (260999001)	
1	O DANNA ()	Reading Grade 10 Spr 20	Not Prepared	2	AOC H S (260999001)	
•	O DEBRA ()	Listening & Speaking Grade 12 Spr 20	Not Prepared		AOC H S (260999001)	
1	O DEBRA SESSION 1 3	Reading Grade 10 Spr 20	Not Prepared		AOC H S (260999001)	
	O DEBRA SESSION 3 3	Holistic Rating Writing Grade 11 Spr 20	Not Prepared	1	AOC H S (260999001)	
1	O DEBRA SESSION 4TH GRADE ()	Holistic Rating Writing Grade 4 Spr 20	Not Prepared		AOC H S (260999001)	
•	O DEBRA SESSION GRADE 3 8	Holistic Rating Writing Grade 4 Spr 20	Not Prepared		AOC H S (260999001)	
•	O JOHANA 3	Reading Grade 12 Spr 20	Not Prepared	1	AOC H S (260999001)	
•	◯ JOHNNY 3	Reading Grade 12 Spr 20	Not Prepared	1	AOC H S (260999001)	
	O MICHAEL SAMPLE SESSION ()	Reading Grade 9 Spr 20	Not Prepared	3	AOC H S (260999001)	
_		Deading Grade 11 Spr 20	Not Prepared	1	AOC H S (260999001)	



TELPAS Online Training Center

- Accounts created in 2019–2020 will be available in 2020–2021.
- New accounts *should not* be created if an account was created in 2019–2020.
- Training history and certificates are tied to those existing accounts.





Check for Understanding







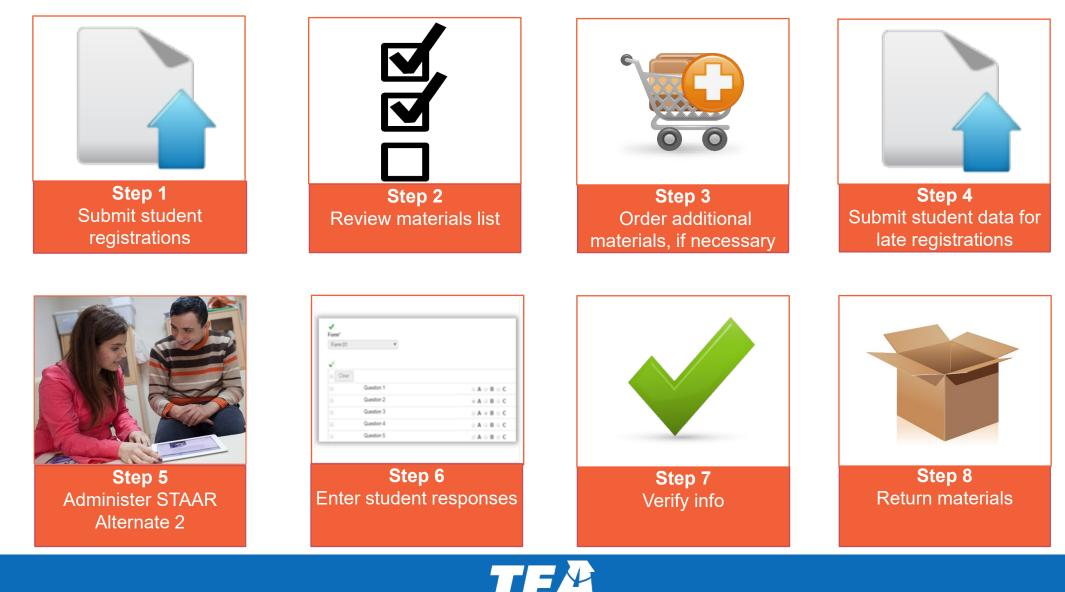
Pearson Processes Overview

Topics

- STAAR Alternate 2
- TELPAS
- TELPAS Alternate
- Pearson Updates
- Call Drivers and Reminders



STAAR Alternate 2 Process

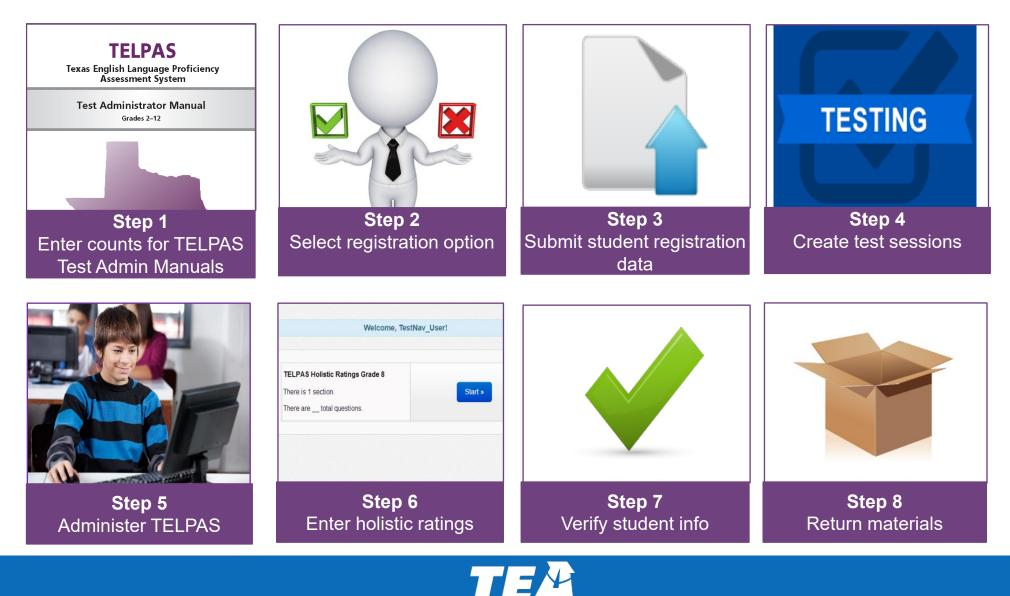


STAAR Alternate 2 Key Dates

Activity	Date
Submit registrations for STAAR Alternate 2 paper materials	11/30 – 12/31
STAAR Alternate 2 materials list available	2/8
Districts receive shipment of STAAR Alternate 2 materials	3/1 - 3/5
Student registration reopens (must also submit an additional order)	3/8
Districts order additional materials (with student registration file)	3/8 - 4/30
STAAR Alternate 2 preview window	3/15 – 3/26
STAAR Alternate 2 assessment window	3/29 – 5/7
STAAR Alternate 2 reports posted to the Assessment Management System	5/28
Districts submit STAAR Alternate 2 score code changes	5/28 – 6/4



TELPAS Process

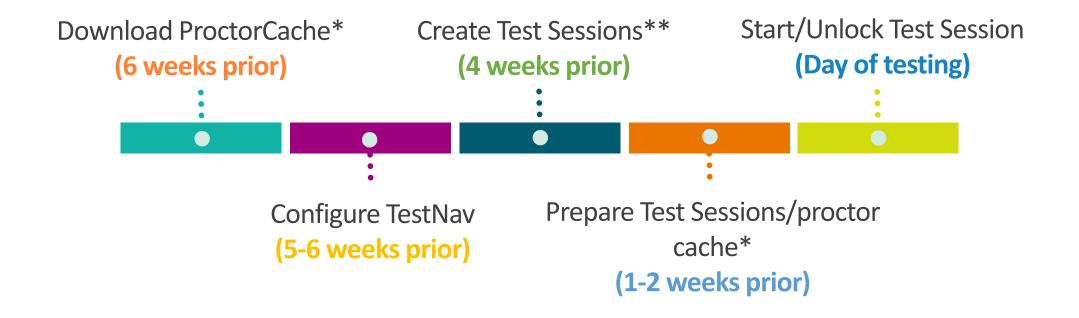


TELPAS Key Dates

Activity	Date
Submit counts for TELPAS test administrator manuals	10/19 - 11/6
Select TELPAS registration option	11/9 - 12/11
Districts receive TELPAS test administrator manuals	1/4 - 1/8
Submit student registrations (grades K-12 listening, speaking, and writing; grades K-1 reading)	1/11 - 4/2
Submit student registrations (grades 2-12 reading)	1/11 - 4/9
TELPAS test session setup begins	1/11
Proctor cache available for TELPAS online testing	2/15
TELPAS assessment window (Grades K-12 listening, speaking, and writing, grades K-1 reading)	2/22 - 4/2
TELPAS assessment window (Grades 2-12 reading)	2/22 – 4/9
TELPAS reports posted to the Assessment Management System	5/21
Districts submit TELPAS score code and student information changes	5/21 – 5/28



TELPAS Online Testing Timeline



*Proctor caching is optional.

**Test sessions are only required for TELPAS (not for TELPAS Alternate or STAAR Alternate 2).

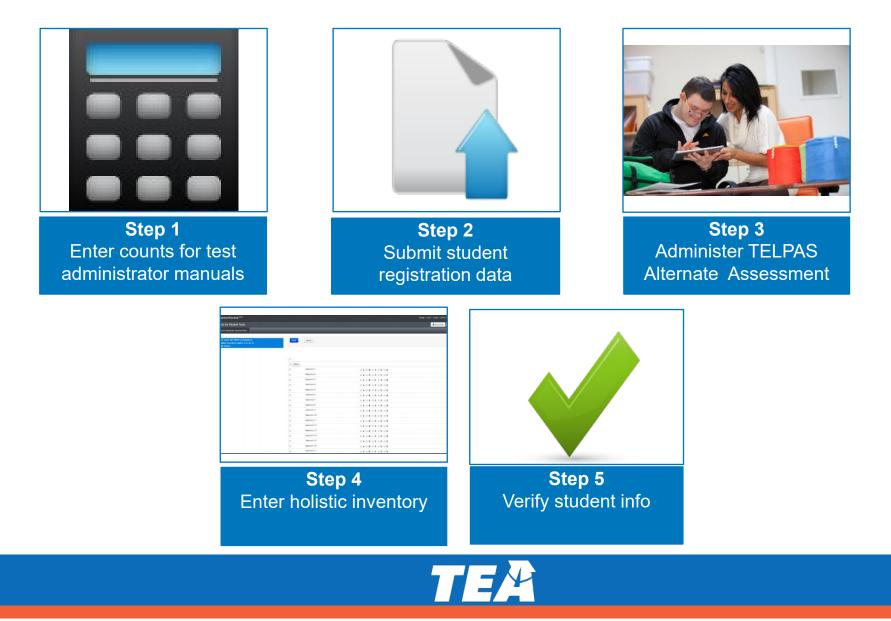


TELPAS Training Center

Activity	Date
TELPAS Rater Manual available online	10/19
TELPAS Online Training Center opens (Assembling Grades 2-12 Writing Collections available)	1/11
Online basic training courses for new K–1 and 2–12 raters available	1/25
Calibration window opens for new and returning raters	2/8
Earliest eligibility date for TELPAS writing samples	2/8
TELPAS assessment window (Grades K-12 listening, speaking, and writing, grades K-1 reading)	2/22 - 4/2
TELPAS assessment window (Grades 2-12 reading)	2/22 - 4/9



TELPAS Alternate Process



TELPAS Alternate Key Dates

Activity	Date
Submit counts for TELPAS Alternate test administrator manuals	10/19 - 11/6
Districts receive TELPAS Alternate test administrator manuals	1/4 - 1/8
Submit student registrations for TELPAS Alternate	1/11 - 4/9
TELPAS Alternate Assessment window	2/22 – 4/9
TELPAS Alternate reports posted to the Assessment Management System	5/14
Districts submit TELPAS Alternate score code changes	5/14 – 5/21



Check for Understanding





TEA

Pearson Call Drivers and Best Practices

Registration: STAAR Alternate 2

How is registration tied to STAAR Alternate 2 materials?

- Best Practice: Districts must enter registrations (file upload/user interface) during the submission window.
 - These registrations will determine the number of paper test materials, including Large Print, that will be in the initial shipment sent to each campus.
 - If a student needs a Large Print test booklet, districts must indicate an "X" in the Test Version Code field for each subject needed (columns AW, BD–BG, and BI).



Registration: STAAR Alternate 2 – Out of Process

Submitting STAAR Alternate 2 Registrations – Out of Process

- **Example:** The window for entering STAAR Alternate 2 registrations opens.
 - If the district **does not** enter STAAR Alternate 2 registrations during the window.
 - Results:
 - Districts will not receive initial order of materials.
 - Administrators will lose valuable preview time.
 - Districts must wait until the late registration window re-opens and enter registrations
 AND must also submit an additional order for these registrations.
 - Additional order materials will be sent to the district and not sorted at the campus level.



Registration: STAAR Alternate 2 – Following Process

Submitting STAAR Alternate 2 Registrations – Following Process

- **Example:** The window for entering STAAR Alternate 2 registrations opens.
 - DTC enters STAAR Alternate 2 registrations during the window.
 - Results:
 - Districts receive initial order of materials for each student registered and materials will be packed at district and campus level.
 - Administrators will have materials during the preview window.
 - Late registrations and additional orders do not have to be submitted.



Check for Understanding





QUESTIONS







Thank you for everything you do for our Texas students!